Scientific Programming

Lecture A01 – Introduction to Python

Andrea Passerini

Università degli Studi di Trento

2020/09/21

Acknowledgments: Alberto Montresor, Stefano Teso

This work is licensed under a Creative Commons Attribution-ShareAlike 4.0 International License.



Table of contents

- Introduction
- Basic notions
 - Objects and types
 - Variables
 - Primitive types
 - Expressions and statements
 - Function and methods

A bit of history

Python is a widely used high-level programming language for generalpurpose programming, created by Guido van Rossum.

- 1991 Python 1.0. Discontinued
- 1995 Guido van Rossum proclaimed BDFL (Benevolent Dictator for Life)
- 2000 Python 2.0. Current version 2.7.14. End-of-life: 2020
- 2008 Python 3.0. Current version 3.6.2
- 2018 Guido stepped down from BDFL

Discussion: 2.x vs 3.x



https://en.wikipedia.org/wiki/Guido_

van_Rossum#/media/File:

Guido_van_Rossum_OSCON_2006.jpg 2020/09/21 1 / 37

Andrea Passerini (UniTN)

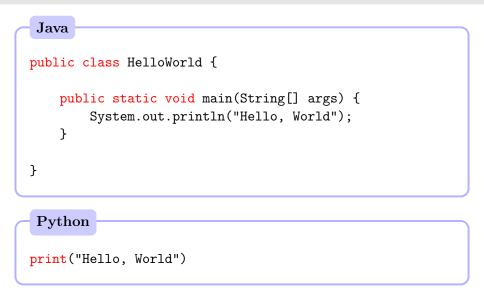
SP - Python Introduction

The *pythonic* way

Python has a design philosophy that emphasizes code readability

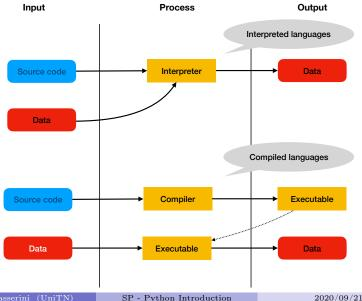
- Beautiful is better than ugly
- Explicit is better than implicit
- Simple is better than complex
- Complex is better than complicated
- Readability counts

Hello World: Syntactic sugar is bad for your health



Introduction

Interpreted vs compiled languages



Interpreted vs compiled languages

Compiler	Interpreter
Takes an entire program as input	Takes lines of input one by one
Generates intermediate object	Doesn't generate object code
code	
Executes faster	Executes slower
Hard to debug	Easy to debug

Python prompt vs Python programs

Python prompt

```
[andrea@praha ~]$ python
Python 3.6.1 |Anaconda custom (64-bit)| (default, May 11 2017, 13:04:09)
[GCC 4.2.1 Compatible Apple LLVM 6.0 (clang-600.0.57)] on darwin
Type "help", "copyright", "credits" or "license" for more information.
>>> 2+3
5
>>>
```

Python prompt vs Python programs

Python program: firstprogram.py

```
print("This is my first program")
print(2+3)
```

Execution

[andrea@praha ~]\$ python firstprogram.py

```
This is my first program 5
```

Inside the online books

During the labs

- You will write Python programs using
 - an IDE (Integrated Development Environment)
 - or, your preferred editor
- You will execute Python programs
 - through the IDE
 - or, through the command line

In the online books

 https://runestone.academy/runestone/static/ thinkcspy/GeneralIntro/ SpecialWaystoExecutePythoninthisBook.html

Programs

• Input

Get data from the keyboard, a file, or some other device.

• Math and logic

Perform basic mathematical operations like addition and multiplication and logical operations like and, or, and not.

• Conditional execution

Check for certain conditions and execute the appropriate sequence of statements.

• Repetition

Perform some action repeatedly, usually with some variation.

• Output

Display data on the screen or send data to a file or other device.

Errors and debugging

```
Syntax errors
```

```
print("I hate syntax errors)
```

```
File "<stdin>", line 1
print("I hate syntax errors)
SyntaxError: EOL while scanning string literal
```

Runtime errors

a=0

print(10/a)

Traceback (most recent call last):
 File "<stdin>", line 1, in <module>
ZeroDivisionError: division by zero

Errors and debugging

Semantic errors

A program containing a semantic error will run successfully in the sense that the computer will not generate any error messages.

- However, the program will not do the right thing.
- It will do something else.
- Specifically, it will do what you told it to do.



Table of contents

Introduction



- Basic notions
- Objects and types
- Variables
- Primitive types
- Expressions and statements
- Function and methods

Objects

Object

An object represents a datum (for instance, a number, some text, a collection of things, etc.) that a program manipulates.

Objects are composed of:

- type: the kind of data represented by the object
- value: the data itself

Examples

In the programs we have seen before,

- 2, 3 and 5 are objects (integers)
- "This is my first program" is an object (string)

Python data types (3.x)

Type	Meaning	Domain	Mutable?
bool	Condition	True, False	No
int	Integer	\mathbb{Z}	No
float	Rational	\mathbb{Q} (more or less)	No
str	Text	Text	No
list	Sequence	Collections of things	Yes
tuple	Sequence	Collections of things	No
dict	Мар	Maps between things	Yes

Variables

Variable

- Variables are references to objects
- You can view them as names for the objects that they refer to.
- The type of a variable is given by the type of the object it refers to

Example

pi = 3.1415926536 print(pi) print(type(pi))

3.1415926536 <class 'float'>

Choosing variable names

- Variable names are a choice of the programmer
- They must be as significant as possible

Variable names

Rules to create name variables

- They can only contain letters, numbers and the underscore a-z, A-Z, 0-9,_
- They cannot start with a number
- Some words are reserved keywords of the language

Examples – Invalid syntax

```
76trombones = "big parade"
more\$ = 1000000
class = "Computer Science 101"
```

Reserved keywords

and	as	assert	break	class	continue
def	del	elif	else	except	exec
finally	for	from	global	if	import
in	is	lambda	nonlocal	not	or
pass	raise	return	try	while	with
yield	True	False	None		

Assignment operator

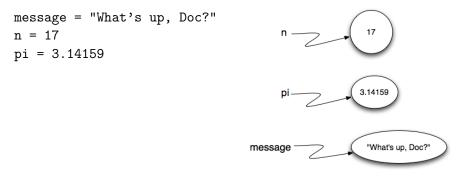
Don't confuse the assignment operator = with the equality operator in mathematics

```
# This is not a valid Python statement
17 = n
```

File "<stdin>", line 2 SyntaxError: can't assign to literal

Variables and memory

Objects live in the memory cells of the computer, and variables are references to those cells.




https://runestone.academy/runestone/static/thinkcspy/ SimplePythonData/Variables.html

Andrea Passerini (UniTN)

SP - Python Introduction

Re-assignment

Variables may change their values during their life. (Otherwise, why call them "variables"???)



https://runestone.academy/runestone/static/thinkcspy/ SimplePythonData/Reassignment.html

Andrea Passerini (UniTN)

SP - Python Introduction

Undefined variables

Variables must be initialized before they can be used

```
print(r*r*3.14)
r = 2
```

Traceback (most recent call last):
 File "<stdin>", line 1, in <module>
NameError: name 'r' is not defined

Assignment from other variables

- It is very common to copy a variable into another
- After the 1st assignment, **a** and **b** refer to the same object
- After the 2nd assignment, **a** and **b** refer to different objects

a = 5b = a55 print(a, b) a = 3 h = 4print(a, b) 3 4

https://runestone.academy/runestone/static/thinkcspy/ SimplePythonData/Reassignment.html

Updating variables

One of the most common forms of reassignment is an update where the new value of the variable depends on the old.

6

x = 6	# initialize x	
<pre>print(x)</pre>		
x = x + 1	# update x	
<pre>print(x)</pre>		

https://runestone.academy/runestone/static/thinkcspy/ SimplePythonData/UpdatingVariables.html

Multiple types

Variables may have multiple types during their life. Normally, this is not a good idea!

```
var = 3
print(var*2)
print(type(var))
var = 3.1415926536
print(var*2)
print(type(var))
var = "3.14"
print(var*2)
print(type(var))
```

```
6
<class 'int'>
6.2831853072
<class 'float'>
3.143.14
<class 'str'>
```

Numeric types

How to write num	eric values	Nume	ric operators
		+,-,* / // %	sum,difference,product division integer division remainder

Difference between 2.x and 3.x

# Py	thon	2.x	
>>>	2/3		
0			
>>>	2//3		
0			

Python 3.x
>>> 2/3
0.6666666666666666
>>> 2//3
0

**

power

Primitive types

Type conversions

Type conversion

- Automatic conversions
- From float to int: int(2.5)
- From int to float: float(2)

```
print(1+1.0)
print(type(1+1.0))
print(int(3.0))
print(float(1))
print("The value is " + str(1))
```

```
2.0
<class 'float'>
3
1.0
The value is 1
```

Boolean values (True, False) and operators

"Multiplication tables" (Tabelline)

and	False	True	or	False	True	a	not a
False	False	False	False	False	True	False	True
True	False	True	True	True	True	True	False

Truth tables

a	b	a and b	a or b
False	False	False	False
False	True	False	True
True	False	False	True
True	True	True	True

Comparators

Comparators

a == b	True if and only if $a = b$
a != b	True if and only if $a \neq b$
a < b	True if and only if $a < b$
a > b	True if and only if $a > b$
a <= b	True if and only if $a \leq b$
a >= b	True if and only if $a \ge b$

Primitive types

Operator precedence

**	Power (Highest precedence)
+,-	Unary plus and minus
* / // %	Multiply, divide, floor division, modulo
+ -	Addition and subtraction
<= < > >=	Comparison operators
== !=	Equality operators
not or and	Logical operators (Lowest precedence)

Example

2+3*4**2 == 23+3**3 and 3*-1**2+7 != 10

Primitive types

Operator precedence

**	Power (Highest precedence)
+,-	Unary plus and minus
* / // %	Multiply, divide, floor division, modulo
+ -	Addition and subtraction
<= < > >=	Comparison operators
== !=	Equality operators
not or and	Logical operators (Lowest precedence)

Example 2+3*4**2 == 23+3**3 and 3*-1**2+7 != 10 (2+(3*(4**2))) == (23+(3**3)) and ((((3*(-(1**2)))+7) != 10)

Expressions vs Statements

Expression

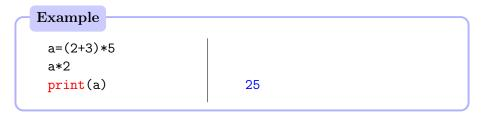
- An expression is a combination of values, variables, operators, and calls to functions
- When you type an expression at the prompt, the interpreter evaluates it

25	
42	
42	
	42

Expressions vs Statements

Statement

- A statement is a unit of code that has an effect, like creating a variable or displaying a value.
- Expressions by themselves are not statements



Assignment

Assignment operator

Operator	Before	After
a = 3	?	3

Compound assignment operators

Operator	Before	After
a += 3	3	6
a -= 3	6	3
a *= 3	3	9
a /= 3	9	3
a **= 3	3	27

Functions and methods

Function

A function takes zero or more objects as inputs (its arguments), performs some operations on them, and returns zero or more objects (its results).

Function

You invoke a function by writing the name of the function, followed by a pair of parenthesis containing objects for each of the parameters. You can optionally collect the result of the function.

```
result = f(par1, par2, ...)
```

(Some) Built-in functions

abs()	Return the absolute value of a number
max()	Return the maximum between two or more values
min()	Return the maximum between two or more values
round()	Round a floating point number to a desired number
	of digits
<pre>print()</pre>	Print the arguments

Example

Functions

Python functions and mathematical functions

Python functions and mathematical functions share some similarities: informally, both evaluate their arguments (inputs) to produce a result (output).

Differences

- Not all Python functions require arguments
- Python functions may return an empty result
- Mathematical functions can only operate on their arguments, while Python functions can access additional resources
- Mathematical functions cannot modify the "external environment". Python functions can have side-effects

Simple input

input()

You can use the built-in function input() to obtain data from the user. It takes as (optional) argument a string to print, typically explaining what type of data is required and returns a single string. The string has to be converted to a number, if necessary.

Example

val = int(input("Insert the number of options: "))
print(val*val)

Insert the number of options: 3

9

Methods

Methods

A method is exactly like a function, except that it is provided by a given type and is applied to a specific instance of that type.

Example

Type string provides a method upper() that returns an upper-case version of the original string, without modifying it.

```
s = "hello world"
print(s)
print(s.upper())
print(s)
```

hello world HELLO WORLD hello world

References and Exercises

Book

Chapter 1 and 2 $\,$

Exercises

https://runestone.academy/runestone/static/thinkcspy/SimplePythonData/Exercises. html