Deep Networks

Andrea Passerini passerini@disi.unitn.it

Machine Learning

Need for Deep Networks

Perceptron

• Can only model linear functions

Kernel Machines

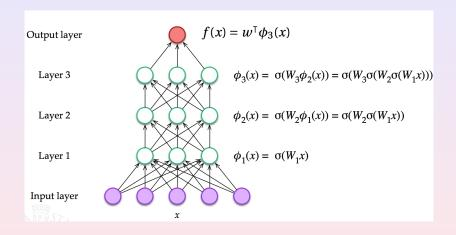
- Non-linearity provided by kernels
- Need to design appropriate kernels (possibly selecting from a set, i.e. kernel learning)
- Solution is linear combination of kernels

Need for Deep Networks

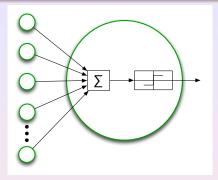
Multilayer Perceptron (MLP)

- Network of interconnected neurons
- layered architecture: neurons from one layer send outputs to the following layer
- Input layer at the bottom (input features)
- One or more hidden layers in the middle (learned features)
- Output layer on top (predictions)

Multilayer Perceptron (MLP)



Activation Function

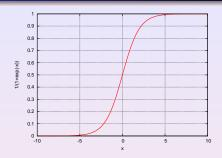


Perceptron: threshold activation

$$f(x) = sign(\mathbf{w}^T \mathbf{x})$$

- Derivative is zero everywhere apart from zero (where it's not differentiable)
- Impossible to run gradient-based optimization

Activation Function



Sigmoid

$$f(\mathbf{x}) = \sigma(\mathbf{w}^T \mathbf{x}) = \frac{1}{1 + \exp(-\mathbf{w}^T \mathbf{x})}$$

- Smooth version of threshold
- approximately linear around zero
- saturates for large and small values

Output Layer

Binary classification

- One output neuron o(x)
- Sigmoid activation function:

$$f(\mathbf{x}) = \sigma(o(\mathbf{x})) = \frac{1}{1 + \exp(-o(\mathbf{x}))}$$

Decision threshold at 0.5

$$y^* = \operatorname{sign}(f(\boldsymbol{x}) - 0.5)$$

Output Layer

Multiclass classification

One output neuron per class (called logits layer):

$$[o_1(\mathbf{x}),\ldots,o_c(\mathbf{x})]$$

Softmax activation function:

$$f_i(x) = \frac{\exp o_i(\mathbf{x})}{\sum_{j=1}^c \exp o_j(\mathbf{x})}$$

Decision is highest scoring class:

$$y^* = \operatorname*{arg\,max}_{i \in [1,c]} f_i(\boldsymbol{x})$$

Output layer

Regression

- One output neuron o(x)
- Linear activation function
- Decision is value of output neuron:

$$f(\mathbf{x}) = o(\mathbf{x})$$

Representational power of MLP

Representable functions

boolean functions any boolean function can be represented by some network with two layers of units

continuous functions every bounded continuous function can be approximated with arbitrary small error by a network with two layers of units (sigmoid hidden activation, linear output activation)

arbitrary functions any function can be approximated to arbitrary accuracy by a network with three layers of units (sigmoid hidden activation, linear output activation)

Shallow vs deep architectures: Boolean functions

Conjunctive normal form (CNF)

- One neuron for each clause (OR gate), with negative weights for negated literals
- One neuron at the top (AND gate)

PB: number of gates

- Some functions require an exponential number of gates!!
 (e.g. parity function)
- Can be expressed with linear number of gates with a deep network (e.g. combination of XOR gates)

Loss functions (common choices)

Cross entropy for binary classification ($y \in \{0, 1\}$)

$$\ell(y, f(x)) = -(y \log f(x) + (1 - y) \log (1 - f(x)))$$

Cross entropy for multiclass classification $(y \in [1, c])$

$$\ell(\mathbf{y}, f(\mathbf{x})) = -\log f_{\mathbf{y}}(\mathbf{x})$$

Mean squared error for regression

$$\ell(\mathbf{y}, f(\mathbf{x})) = (\mathbf{y} - f(\mathbf{x}))^2$$

Note

Minimizing cross entropy corresponds to maximizing likelihood

Stochastic gradient descent

• Training error for example (x, y) (e.g. regression):

$$E(W) = \frac{1}{2}(y - f(x))^2$$

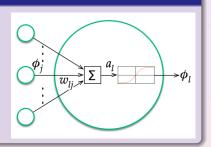
• Gradient update (η learning rate)

$$\mathbf{w}_{lj} = \mathbf{w}_{lj} - \eta \frac{\partial E(\mathbf{W})}{\partial \mathbf{w}_{lj}}$$

Backpropagation

Use chain rule for derivation:

$$\frac{\partial E(W)}{\partial w_{lj}} = \underbrace{\frac{\partial E(W)}{\partial a_l}}_{s} \frac{\partial a_l}{\partial w_{lj}} = \delta_l \phi_j$$



Output units

- Delta is easy to compute on output units.
- E.g. for regression with linear outputs:

$$\delta_o = \frac{\partial E(W)}{\partial a_o} = \frac{\partial \frac{1}{2} (y - f(x))^2}{\partial a_o}$$
$$= \frac{\partial \frac{1}{2} (y - a_o)^2}{\partial a_o} = -(y - a_o)$$

Hidden units

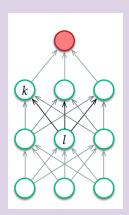
Consider contribution to error through all outer connections (sigmoid activation):

$$\delta_{I} = \frac{\partial E(W)}{\partial a_{I}} = \sum_{k \in \text{ch}[I]} \frac{\partial E(W)}{\partial a_{k}} \frac{\partial a_{k}}{\partial a_{I}}$$

$$= \sum_{k \in \text{ch}[I]} \delta_{k} \frac{\partial a_{k}}{\partial \phi_{I}} \frac{\partial \phi_{I}}{\partial a_{I}}$$

$$= \sum_{k \in \text{ch}[I]} \delta_{k} w_{kl} \frac{\partial \sigma(a_{I})}{\partial a_{I}}$$

$$= \sum_{k \in \text{ch}[I]} \delta_{k} w_{kl} \sigma(a_{I}) (1 - \sigma(a_{I}))$$



Derivative of sigmoid

$$\frac{\partial \sigma(x)}{\partial x} = \frac{\partial}{\partial x} \frac{1}{1 + \exp(-x)}$$

$$= -(1 + \exp(-x))^{-2} \frac{\partial}{\partial x} (1 + \exp(-x))$$

$$= -(1 + \exp(-x))^{-2} - \exp(-2x) \frac{\partial \exp(x)}{\partial x}$$

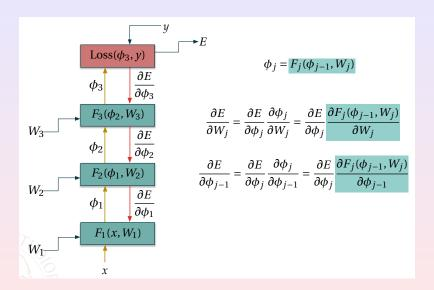
$$= (1 + \exp(-x))^{-2} \exp(-2x) \exp(x)$$

$$= \frac{1}{1 + \exp(-x)} \frac{\exp(-x)}{1 + \exp(-x)}$$

$$= \frac{1}{1 + \exp(-x)} (1 - \frac{1}{1 + \exp(-x)})$$

$$= \sigma(x) (1 - \sigma(x))$$

Deep architectures: modular structure



Remarks on backpropagation

Local minima

- The error surface of a multilayer neural network can contain several minima
- Backpropagation is only guaranteed to converge to a local minimum
- Heuristic attempts to address the problem:
 - use stochastic instead of true gradient descent
 - train multiple networks with different random weights and average or choose best
 - many more..

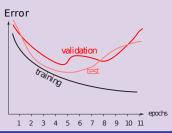
Note

- Training kernel machines requires solving quadratic optimization problems → global optimum guaranteed
- Deep networks are more expressive in principle, but harder to train

Stopping criterion and generalization

Stopping criterion

- How can we choose the training termination condition?
- Overtraining the network increases possibility of overfitting training data
- Network is initialized with small random weights ⇒ very simple decision surface
- Overfitting occurs at later iterations, when increasingly complex surfaces are being generated
- Use a separate validation set to estimate performance of the network and choose when to stop training



Training deep architectures

PB: Vanishing gradient


- Error gradient is backpropagated through layers
- At each step gradient is multiplied by derivative of sigmoid: very small for saturated units
- Gradient vanishes in lower layers
- Difficulty of training deep networks!!

Tricks of the trade

Few simple suggestions

- Do not initialize weights to zero, but to small random values around zero
- Standardize inputs $(x' = (x \mu_x)/\sigma_x)$ to avoid saturating hidden units
- Randomly shuffle training examples before each training epoch

Tricks of the trade: activation functions

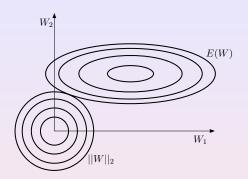


Rectifier

$$f(x) = max(0, \boldsymbol{w}^T \boldsymbol{x})$$

- Linearity is nice for learning
- Saturation (as in sigmoid) is bad for learning (gradient vanishes → no weight update)
- Neuron employing rectifier activation called rectified linear unit (ReLU)

Tricks of the trade: regularization

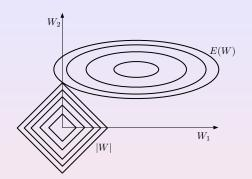


2-norm regularization

$$J(W) = E(W) + \lambda ||W||_2$$

- Penalizes weights by Euclidean norm
- Weights with less influence on error get smaller values

Tricks of the trade: regularization



1-norm regularization

$$J(W) = E(W) + \lambda |W|$$

- Penalizes weights by sum of absolute values
- Encourages less relevant weights to be exactly zero (sparsity inducing norm)

Tricks of the trade: initialization

Suggestions

- Randomly initialize weights (for breaking symmetries between neurons)
- Carefully set initialization range (to preserve forward and backward variance)

$$W_{ij} \sim U(-\frac{\sqrt{6}}{\sqrt{n+m}}, \frac{\sqrt{6}}{\sqrt{n+m}})$$

n and m number of inputs and outputs

 Sparse initialization: enforce a fraction of weights to be non-zero (encourages diversity between neurons)

Tricks of the trade: gradient descent

Batch vs Stochastic

- Batch gradient descent updates parameters after seeing all examples → too slow for large datasets
- Fully stochastic gradient descent updates parameters after seeing each example → objective too different from true one
- Minibatch gradient descent: update parameters after seeing a minibach of m examples (m depends on many factors, e.g. size of GPU memory)

Tricks of the trade: gradient descent

Momentum

$$\mathbf{v}_{ji} = \alpha \mathbf{v}_{ji} - \eta \frac{\partial E(W)}{\partial w_{lj}}$$

 $\mathbf{w}_{ji} = w_{ji} + \mathbf{v}_{ji}$

- $0 < \alpha < 1$ is called **momentum**
- Tends to keep updating weights in the same direction
- Think of a ball rolling on an error surface
- Possible effects:
 - roll through small local minima without stopping
 - traverse flat surfaces instead of stopping there
 - increase step size of search in regions of constant gradient

Tricks of the trade: adaptive gradient

Decreasing learning rate

$$\eta_t = \begin{cases}
(1 - \frac{t}{\tau})\eta_0 + \frac{t}{\tau}\eta_{\tau} & \text{if } t < \tau \\
\eta_{\tau} & \text{otherwise}
\end{cases}$$

- Larger learning rate at the beginning for faster convergence towards attraction basin
- Smaller learning rate at the end to avoid oscillation close to the minimum

Tricks of the trade: adaptive gradient

Adagrad

$$r_{ji} = r_{ji} + \left(\frac{\partial E(W)}{\partial w_{lj}}\right)^{2}$$

$$\mathbf{w}_{ji} = w_{ji} - \frac{\eta}{\sqrt{r_{ji}}} \frac{\partial E(W)}{\partial w_{lj}}$$

- Reduce learning rate in steep directions
- Increase learning rate in gentler directions

Problem

- Square gradient accumulated over all iterations
- For non-convex problems, learning rate reduction can be excessive/premature

Tricks of the trade: adaptive gradient

RMSProp

$$r_{ji} = \rho r_{ji} + (1 - \rho) \left(\frac{\partial E(W)}{\partial w_{lj}} \right)^{2}$$

$$\mathbf{w}_{ji} = w_{ji} - \frac{\eta}{\sqrt{r_{ji}}} \frac{\partial E(W)}{\partial w_{lj}}$$

- Exponentially decaying accumulation of squared gradient $(0 < \rho < 1)$
- Avoids premature reduction of Adagrad
- Adagrad-like behaviour when reaching convex bowl

Tricks of the trade: batch normalization

Covariate shift problem

- Covariate shift problem is when the input distribution to your model changes over time (and the model does not adapt to the change)
- In (very) deep networks, internal covariate shift takes place among layers when they get updated by backpropagation

Tricks of the trade: batch normalization

Solution (sketch)

 Normalize each node activation (input to activation function) by its batch statistics

$$\hat{\mathbf{x}}_i = \frac{\mathbf{x}_i - \mu_B}{\sigma_B}$$

where:

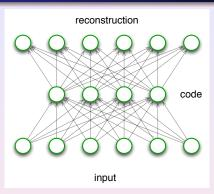
- x is the activation of an arbitrary node in an arbitrary layer
- $\mathcal{B} = \{x_1, \dots, x_m\}$, is a batch of values for that activation
- μ_B , σ_B^2 are batch mean and variance
- Scale and shift each activation with adjustable parameters (γ and β become part of the network parameters)

$$y_i = \gamma \hat{x}_i + \beta$$

Tricks of the trade: batch normalization

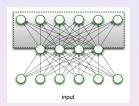
Advantages

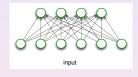
- More robustness to parameter initialization
- Allows for faster learning rates without divergence
- Keeps activations in non-saturated region even for saturating activation functions
- Regularizes the model




Autoencoder

- train shallow network to reproduce input in the output
- learns to map inputs into a sensible hidden representation (representation learning)
- can be done with unlabelled examples (unsupervised learning)

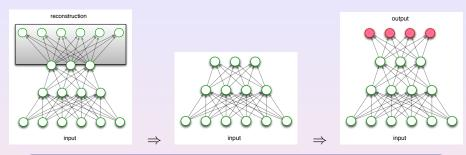






Stacked autoencoder

- repeat:
 - discard output layer
 - 2 freeze hidden layer weights
 - add another hidden + output layer
 - train network to reproduce input



global refinement

- discard autoencoder output layer
- add appropriate output layer for supervised task (e.g. one-hot encoding for multiclass classification)
- learn output layer weights + refine all internal weights by backpropagation algorithm

Modern pre-training

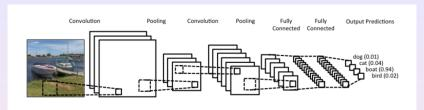
- Supervised pre-training: layerwise training with actual labels
- Transfer learning: train network on similar task, discard last layers and retrain on target task
- Multi-level supervision: auxhiliary output nodes at intermediate layers to speed up learning

Popular deep architectures

Many different architectures

- convolutional networks for exploiting local correlations (e.g. for images)
- recurrent and recursive networks for collective predictions (e.g. sequential labelling)
- deep Boltzmann machines as probabilistic generative models (can also generate new instances of a certain class)
- generative adversarial networks to generate new instances as a game between discriminator and generator

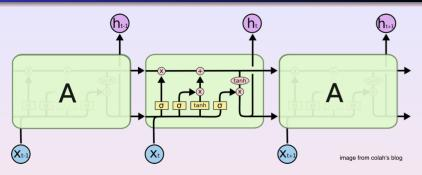
Convolutional networks (CNN)



Location invariance + compositionality

- convolution filters extracting local features
- pooling to provide invariance to local variations
- hierarchy of filters to compose complex features from simpler ones (e.g. pixels to edges to shapes)
- fully connected layers for final classification

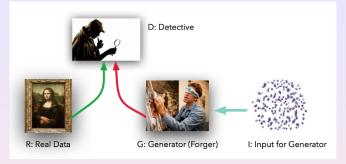
Long Short-Term Memory Networks (LSMT)



Recurrent computation with selective memory

- Cell state propagated along chain
- Forget gate selectively forgets parts of the cell state
- Input gate selectively chooses parts of the candidate for cell update
- Output gate selectively chooses parts of the cell state for output

Generative Adversarial Networks (GAN)



Generative learning as an adversarial game

- A generator network learns to generate items (e.g. images) from random noise
- A discriminator network learns to distinguish between real items and generated ones
- The two networks are jointly learned (adversarial game)
- No human supervision needed!!

References

Libraries

- TensorFlow (https://www.tensorflow.org/)
- Keras (https://keras.io/)
- PyTorch (http://pytorch.org/)

Literature

- Yoshua Bengio, Learning Deep Architectures for AI, Foundations & Trends in Machine Learning, 2009.
- Ian Goodfellow, Yoshua Bengio and Aaron Courville, Deep Learning, Book in preparation for MIT Press, 2016 (http://www.deeplearningbook.org/)
- Christopher Olah, Understanding LSTM Networks (http://colah.github.io/posts/ 2015-08-Understanding-LSTMs/)