

A glimpse into the Linux Wireless Core: From kernel to firmware

Francesco Gringoli University of Brescia



- Linux Kernel Network Code
 - Modular architecture: follows layering
- Descent to (hell?) layer 2 and below
 - Why hacking layer 2
 - OpenFirmWare for WiFi networks
- OpenFWWF: RX & TX data paths
 - Hands on: examples
- OpenFWWF exploitations



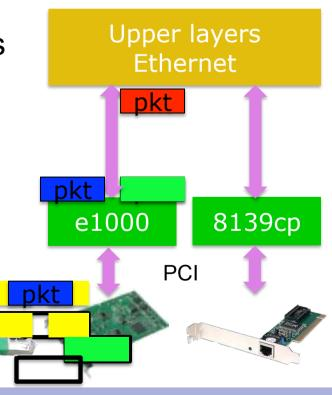
Linux Kernel Network Code

A glimpse into the Linux Kernel Wireless Code Part 1



Linux Networking Stack Modular architecture

- Layers down to MAC (included)
 - All operations above/including layer 2 done by kernel code
 - Network code device agnostic
 - Net/code prepares suitable packets
- In 802.3 stack
 - Eth code talks with device drivers
 - Device drivers
 - Map/unmap DMA desc to packets
 - Set up Hardware registers

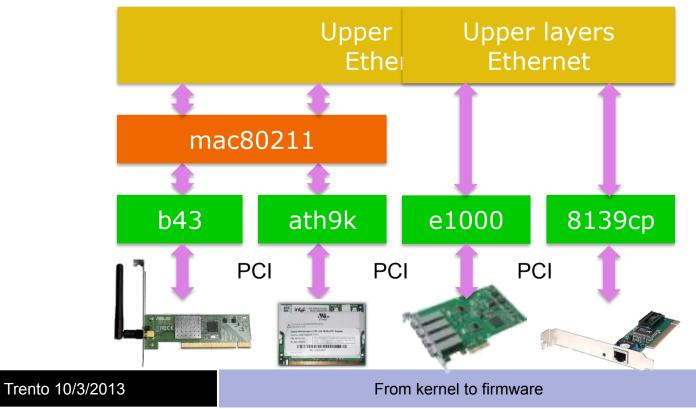


From kernel to firmware



Linux Networking Stack Modular architecture

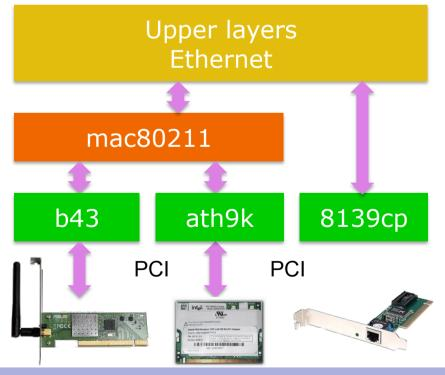
- What happens with 802.11?
 - New drivers to handle WiFi HW: how to link to net code?
 - A wrapper "mac80211" module is added





Linux & 802.11 Modular architecture

- Layers down to LLC (~mac) common with 802.3
 - All operations above/including layer 2 done by ETH/UP code
- Packets converted to 802.11 format for rx/tx
 - By wrapper "mac80211"
 - Manage packet conversion
 - Handle AAA operations
- Drivers: packets to devices
 - One dev type/one driver
 - Add data to "drive" the device

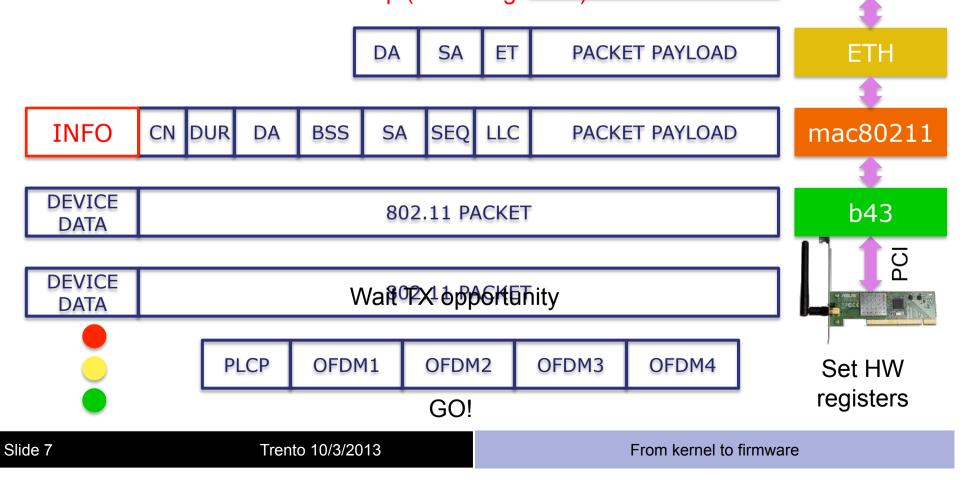


From kernel to firmware



Linux & 802.11 Modular architecture/1

- •Convert agnostic info into device dependent data
- ·EetchptitenCtintregk/ssch@vicretidatastequenceenanddress
- Fill header, add LLC (0xAA 0xAA, 0x00, 0x





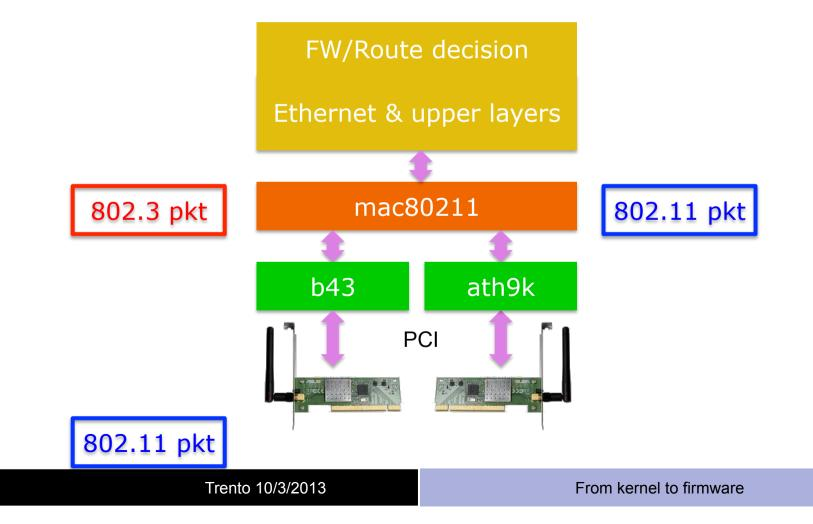
- Opposite path: conversions reversed
- Several operations involved for each packet
- ③ Multiple buffer copies (should be) avoided
 - E.g., original packet at layer 4 correctly allocated
 - Before L3 encapsulation output device already known
- Beackets are queued twice/(3 times C)
 - Qdisc: before wrapper
 - Device queues: between wrapper and driver/(+DMA)
- Bottom line:
 - Clean design but can be resource exhausting



Slide 9

Linux & 802.11 Modular architecture

• Forwarding/routing packet on a double interface box





- On CPU limited platform, fw performance too low
 - Need to accelerate/offload some operations
- Ralink was first to introduce SoC WiFi devices
 - A mini-pci card hosts an ARM CPU
 - Main host attaches a standard ethernet iface
 - The ARM CPU converts ETH packet to 802.11
 - Main host focuses on data forwarding
- Question: where can be profitably used?



Linux & 802.11: setup

- A simple BSS with Linux only nodes
 - One station runs hostapd (AP)
 - Others (STAs) join:
 - Once, with iw/iwconfig
 - Use a supplicant to join, e.g., use wpa_supplicant
 - Why using a supplicant?
 - management frame losses → STA disconnection
 - Why? Kernel (STA) periodically checks if AP is alive
 - If management frames lost, kernel (STA) does not retransmit!
 - A supplicant (wpa_supplicant) is needed to re-join the BSS transparently



Linux & 802.11: kernel setup

• Check the device type with

\$: lspci | grep —i net

- Load the driver for Broadcom devices and check is loaded
 - \$: insmod b43 qos=0
 - \$: lsmod | grep b43
- Check kernel ring buffer with

\$: dmesg | tail -30

• Bring net up and configure an IP address

\$AP: ifconfig wlan0 172.16.0.1 up
\$STA: ifconfig wlan0 172.16.0.10 up

• In following experiments we fix arp associations

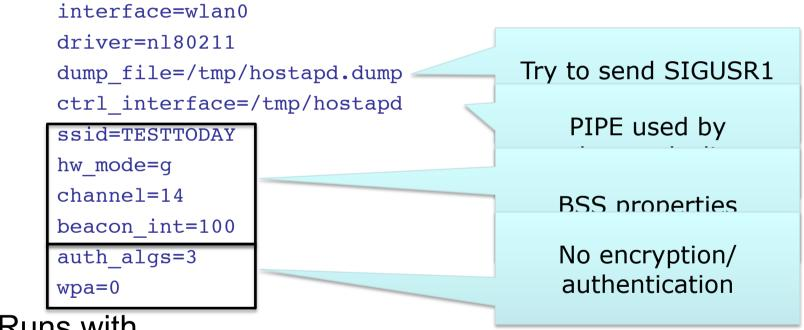
\$: ip neigh replace to PEERIP lladdr PEERMAC dev wlan0

- Traffic not encrypted
- QoS disabled



Linux & 802.11: hostapd setup

Configuration of the AP in "hostapd.conf" ullet




- Runs with •
 - \$: hostapd -B hostapd.conf # -B: run in background

Check dmesg!



Linux & 802.11: station setup

- Scan for networks
 - \$: iwlist wlan0 scan
- Configuration of STAs in wpasupp.conf



- Runs with
 - \$: wpa_supplicant -B -i wlan0 -c wpasupp.conf
- Check dmesg!
- Simple experiment: ping the AP
 - \$: ping 172.16.0.1



Linux & 802.11: run some traffic

- We use iperf in UDP mode
- On AP, server mode

\$: iperf -s -u -p3000 -i1

• On STA, client mode

\$: iperf -c172.16.0.1 -u -p3000 -i1 -t100 -b54M

- Channel 14 is usually free (by law)
 - Try another channel, e.g., 1 or 6 or 11
 - How to do it?
 - Reconfigure hostapd and reconnect, let's see how...



Linux & 802.11: check status

- There are some "debug" helpers, on AP:
 - Browse this folder

/sys/kernel/debug/ieee80211

- Learn what is phy0
- Cd to phy0/netdev:wlan0/stations
- Cd to the MAC address of the STA!!
 - Explore all the stats
 - Why rc_stats is almost empty?
- What on the STA?



Linux & 802.11: capturing packets

• On both AP and STA run "tcpdump"

\$: tcpdump -i wlan0 -n

- Is exactly what we expect?
 - What is missing?
 - Layer 2 acknowledgment?
- Display captured data

\$: tcpdump -i wlan0 -n -XXX

- What kind of layer 2 header?
- What have we captured?



Linux & 802.11: capturing packets

- Run "tcpdump" on another station set in monitor mode
 - \$: ifconfig wlan0 down
 - \$: iwconfig wlan0 mode monitor chan 4(?)
 - \$: ifconfig wlan0 up
 - \$: tcpdump -i wlan0 -n
- What's going on? What is that traffic?
 - Beacons (try to analyze the reported channel, what's wrong?)
 - Probe requests/replies
 - Data frames
- Try to dump some packet's payload
 - What kind of header?
 - Collect a trace with tcpdump and display with Wireshark



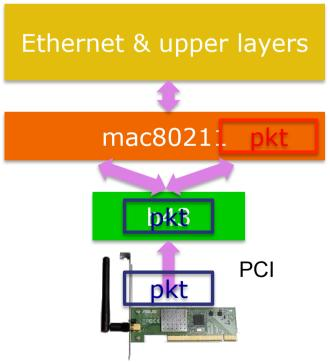
Linux & 802.11: capturing packets

- Exercise: try to capture only selected packets
- Play with matching expression in tcpdump
 \$: [cut] ether[N] == != 0xAB
- Discard beacons and probes
- Display acknowledgments
- Display only AP and STA acknowledgments
- Question: is a third host needed?



Virtual Interfaces

- Wrapper/driver "may agree" on virtual packet path
 - Each received packet duplicated by the driver
 - mac80211 creates many interfaces "binded" to same HW
 - In this example
 - Monitor interface attached
 - Blue stream follow upper stack
 - Red stream hooked to pcap
 - \$: iw dev wlan0 interface add \
 fish0 type monitor
 - Try capturing packets on the AP
 - What's missing?



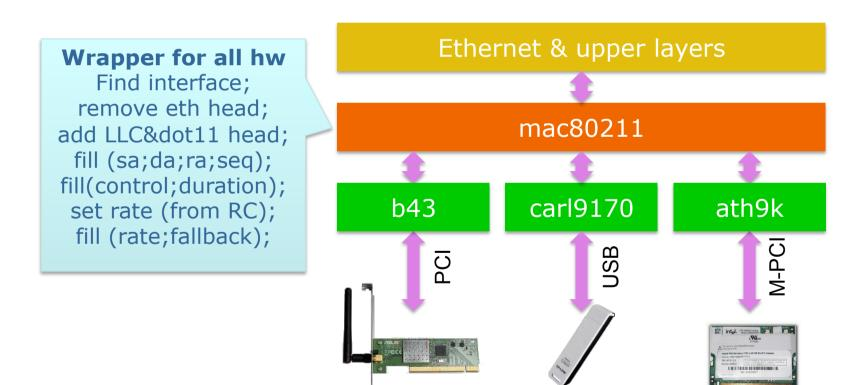


Descent to layer 2 and below An open firmware

A glimpse into the Linux Kernel Wireless Code Part 2

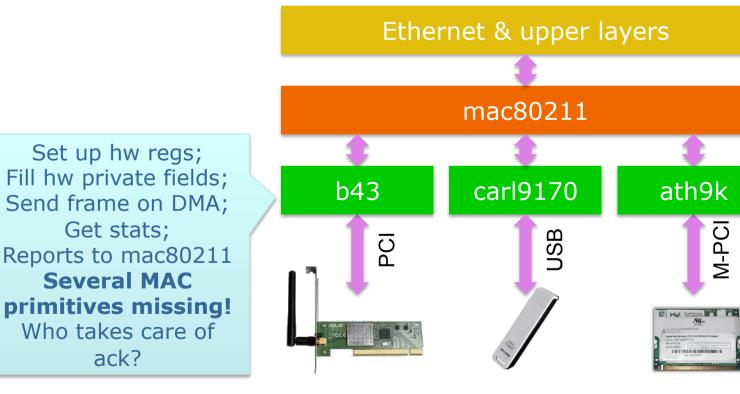


Linux & 802.11 Modular architecture





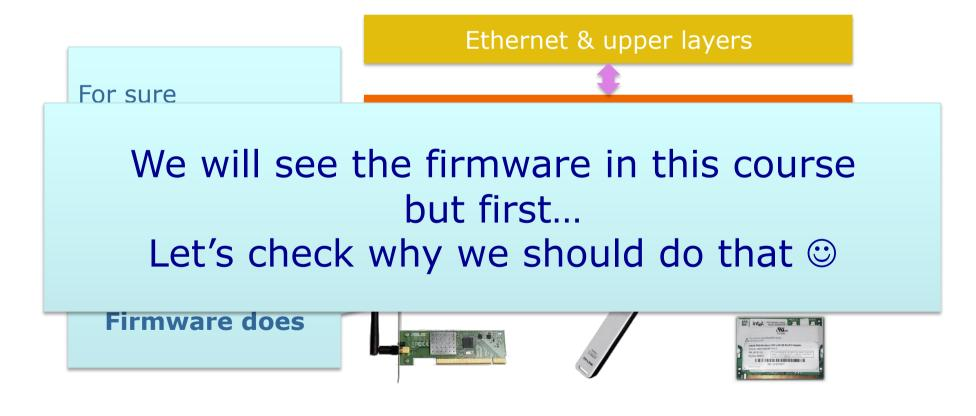
Linux & 802.11 Modular architecture/2



From kernel to firmware



Linux & 802.11 Modular architecture/3



From kernel to firmware

Why/how playing with 802.11

- Radio access protocols: issues
 - Some are unpredictable: noise & intf, competing stations
- Experimenting with simulators (e.g., ns-3)
 - Captures all "known" problems
 - Testing changes to back-off strategy is possible ⁽²⁾
 - Unknown (not expected)?
 - Testing how noise affects packets not possible
- In the field testing is mandatory

- Problem: one station is not enough!



Programmable Boards

- Complete platforms like
 - WARP: Wireless open-Access Research Platform
 - Based on Virtex-5
 - Everything can be changed
 - PHY (access to OFDM symbols!)
 - MAC
 - Two major drawbacks
 - More than very expensive
 - Complex deployment



– If PHY untouched: look for other solutions!

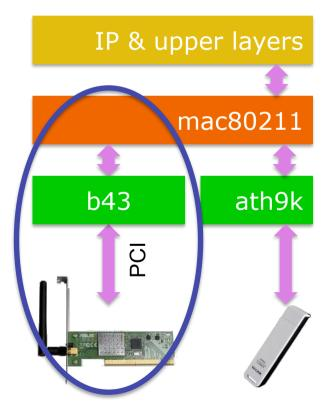


- Five/Six vendors develop cheap WiFi hw
 - Hundreds different boards
 - Almost all boards load a binary firmware
 - MAC primitives driven by a programmable CPU
 - Changing the firmware \rightarrow Changing the MAC!
- Target platform:
 - Linux & 802.11: modular architecture
 - Official support prefers closed-source drivers 8
 - Open source drivers && Good documentation
 - Thanks to community! ⁽²⁾



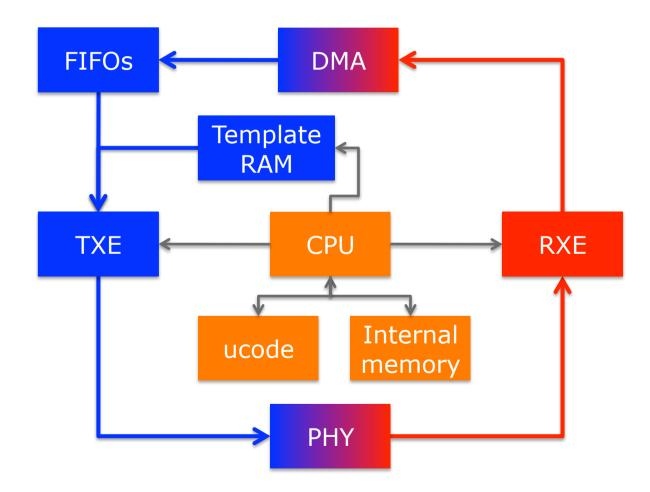
Linux & 802.11 Broadcom AirForce54g

- Architecture chosen because
 - Existing asm/dasm tools
 - A new firmware can be written!
 - Some info about hw regs
- We analyzed hw behavior
 - Internal state machine decoded
 - Got more details about hw regs
 - Found timers, tx&rx commands
 - Open source firmware for DCF possible
- We released OpenFWWF!
 - OpenFirmWare for WiFi networks





Broadcom AirForce54g Basic HW blocks



Description of the HW

- CPU/MAC processor capabilities
 - 88MHz CPU, 64 general purpose registers
- Data memory is 4KB, direct and indirect access
 - From here on it's called Shared Memory (SHM)
- Separate template memory (arrangeable > 2KB)
 - Where packets can be composed, e.g., ACKs & beacons
- Separate code memory is 32KB (4096 lines of code)
- Access to HW registers, e.g.:
 - Channel frequency and tx power
 - Access to channel transmission within N slots, etc...



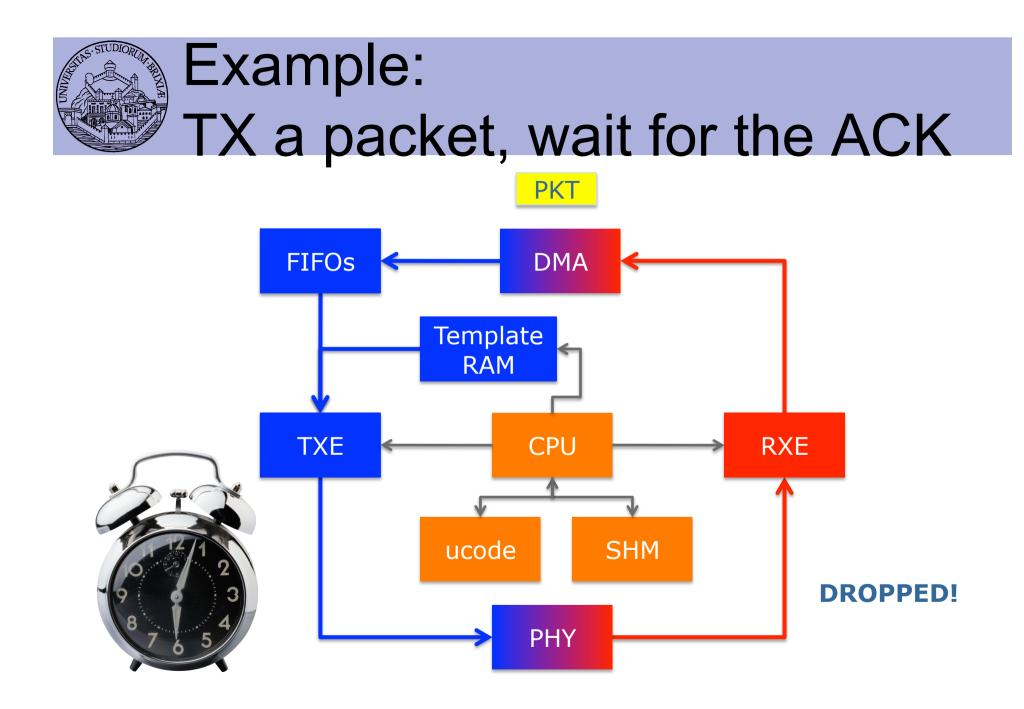
- Interface from host/kernel
 - Six independent TX FIFOs
 - DMA transfers @ 32 or 64 bits
 - HOL packet from each FIFO
 - can be copied in data memory
 - Analysis of packet data before transmission
 - Kernel appends a header at head with rate, power etc
 - can be transmitted "as is"
 - can be modified and txed, direct access to first 64 bytes



- Interface to air
 - Only 802.11 b/g supported, soon n
 - Full MTU packets can be transmitted (~2300bytes)
 - If full packet analysis is needed, analyze block-by-block
 - All 802.11 timings supported
 - Minimum distance between Txed frames is Ous
 - Note: channel can be completely captured!!
 - Backoff implemented in software (fw)
 - Simply count slots and ask the HW to transmit

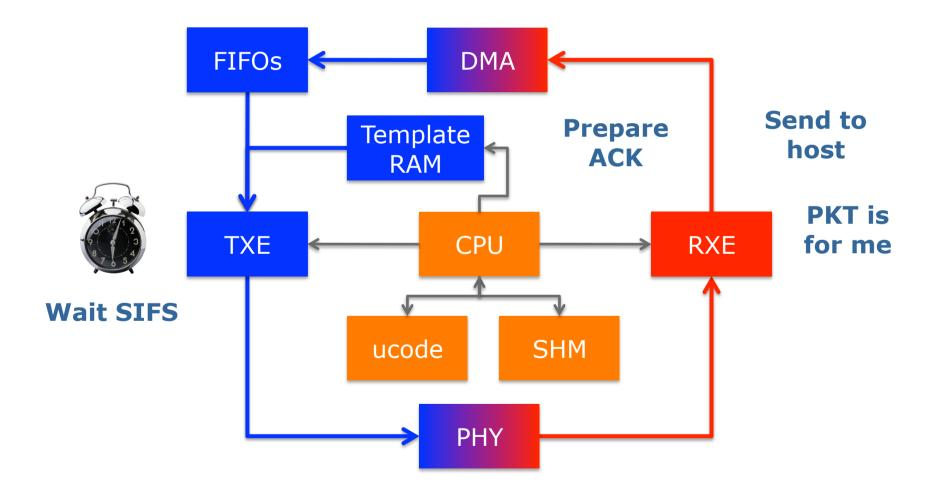


- Interface from AIR
 - HW acceleration for
 - PLCP and global packet FCS Destination address matching
 - Packet can be copied to internal memory for analysis
 - Bytes buffered as soon as symbols is decoded
 - During reception and copying CPU is idle!
 - Can be used to offload other operations
 - Try to suggest something
 - Packets are pushed to host/kernel
 - If FW decides to go and through one FIFO ONLY
 - May drop! (e.g., corrupt packets, control...)











- From the previous slides
 - Time to wait ack (success/no success)
 - Dropping ack (rcvd data not dropped, goes up)
 - And much more
 - When to send beacon
 - Backoff exponential procedure and rate choice
 - Decided by MAC processor (by the firmware)
- Bottom line:

Hardware is (almost) general purpose

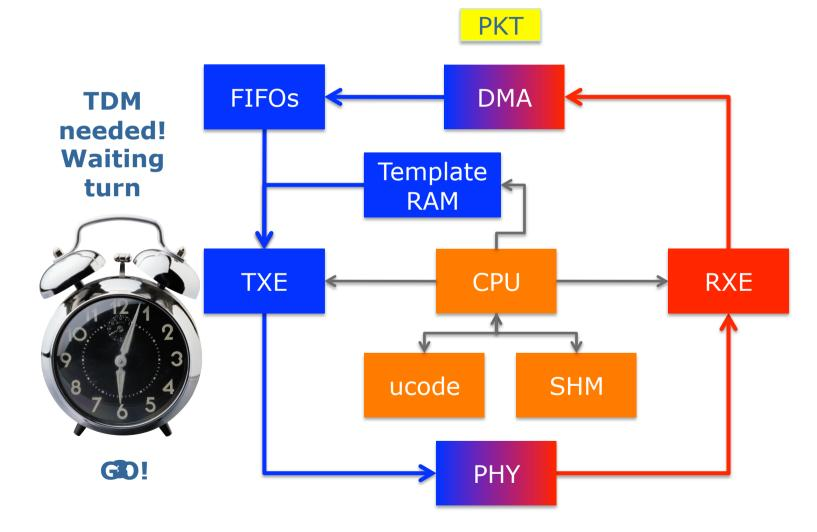


From lesson to OpenFWWF Description of the FW

- OpenFWWF
 - It's not a production firmware
 - It supports basic DCF
 - No RTS/CTS yet, No QoS, only one queue from Kernel
 - Full support for capturing broken frames
 - It takes 9KB for code, it uses < 200byte for data
 - We have lot of space to add several features
- Works with 4306, 4311, 4318 hw
 - Linksys Routers supported (e.g., WRT54GL)



Broadcom AirForce54g Simple TDM

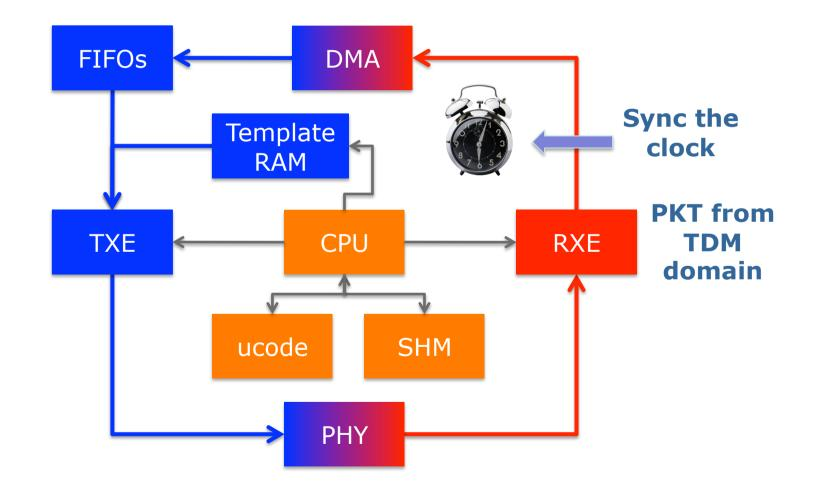


Trento 10/3/2013

From kernel to firmware



Broadcom AirForce54g Simple TDM/2





OpenFWWF RX & TX data paths

A glimpse into the Linux Kernel Wireless Code Part 3

Firmware in brief

- Firmware is really complex to understand ☺
 - Assembly language
 - CPU registers: 64 registers [r0, r1, ..., r63]
 - SHM memory: 4KB of 16bits words addressable as [0x000] -> [0x7FF]
 - HW registers: spr000, spr001, ..., spr1FF
 - Use #define macro to ease understanding

•	#define	CUR_CONTENTION_WIN	r8							
•	#define	SPR_RXE_FRAMELEN	spr00c							
•	#define	SHM_RXHDR	SHM(0xA88)							
 SHM(.) is a macro as well that divides by 2 										
ssignments.										

- Assignments:
 - Immediate mov 0xABBA, r0; // load 0xABBA in r0
 - Memory direct mov [0x0013], r0; // load 16bit @ 0x0026 (LE!)

Firmware in brief/2

- Value manipulation:
 - Arithmetic:

• Sum:	add	r1, r2, r3;	// r3 = r1 + r2						
 Subtraction: 	sub	r2, r1, r3;	// r3 = r2 - r1						
– Logical:									
• Xor:	xor	r1, r2, r3;	// r3 = r1 ^ r2						
– Shift:									
Shift left:	sl	r1, 0x3, r3;	// r3 = r1 << 3						

- Pay attention:
 - In 3 operands instruction, immediate value in range [0..0x7FF]
 - Value is sign extended to 16bits

Firmware in brief/3

- Code flow execution controlled by using jumps
 - Simple jumps, comparisons
 - Jump if equal: je r2, r5, loop; // jump if r2 == r5
 - Jump if less: j1 r2, r5, exit; // jump if r2 < r5 (unsigned)
 - Condition register jumps: jump on selected CR (condition registers)
 - on plcp end: jext COND_RX_PLCP, rx_plcp;
 - On rx end: jext COND_RX_COMPLETE, rx_complete;
 - ON good frame: jext COND_RX_FCS_GOOD, frame_ok;
 - unconditionally: jext COND_TRUE, loop;
 - A check can also clean a condition, e.g.,
 - jext EOI(COND_RX_PLCP), rx_plcp; // clean CR bit before jump
 - Call a code subsection, save return value in link-registers (lr):
 - call lr0, push_frame; // return with ret lr0, lr0;

Firmware in brief/4

- OpenFWWF is today ~ 1000 lines of code
 - Not possible to analyze in a single lesson
 - We will analyze only some parts
- A simple exercise:
 - Analyze quickly the receiver section
 - Propose changes to implement a jammer
 - When receives packets from a given STA, jams noise!







AP

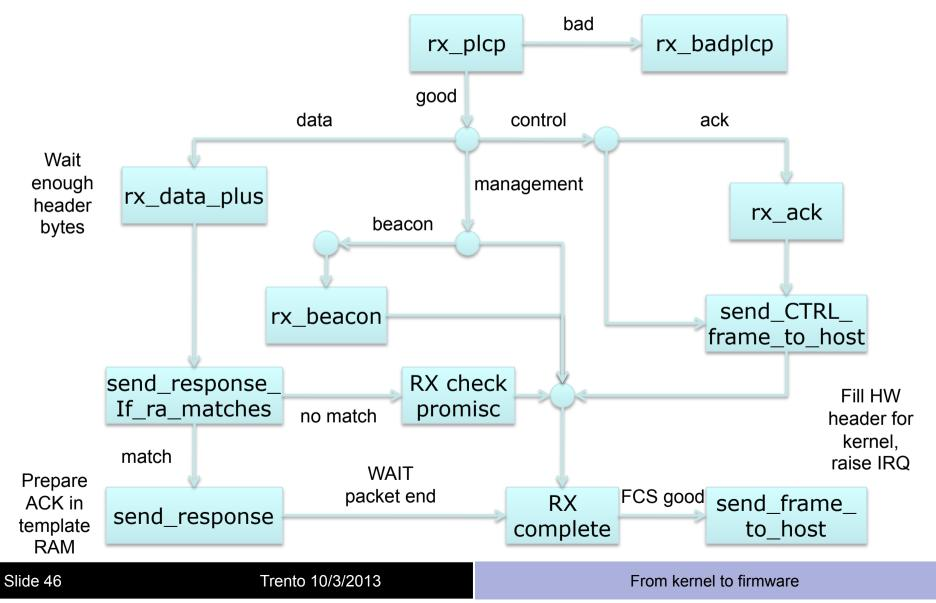


From kernel to firmware

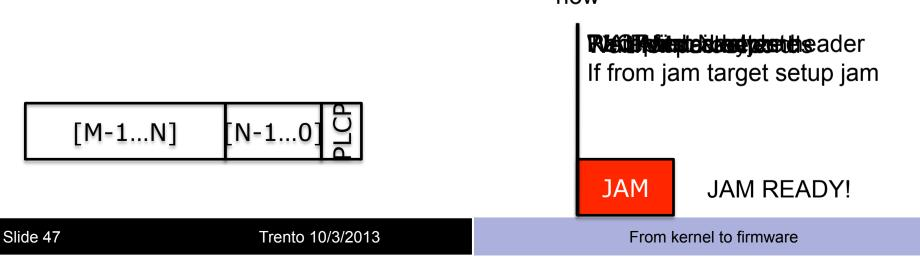
RX code made easy

- During reception
 - CR RX_PLCP set when PLCP is completely received
 - CR COND_RX_BADPLCP set if PLCP CRC went bad
 - SPR_RXE_FRAMELEN hold the number of already received bytes
 - First 64B of packet are copied starting at SHM_RXHEADER = SHM(0xA08)
 - First 6B hold the PLCP
 - CR COND_RX_COMPLETE set when packet is ready
- We can have a look at the code flow for a data packet
 - rx_plcp: checks it's a data packet
 - rx_data_plus: checks packet is longer than 0x1C = 6(PLCP)B + 22(MAC)B
 - send_response: copy src mac address to ACK addr1, set state to TX_ACK
 - rx_complete: schedule ACK transmission

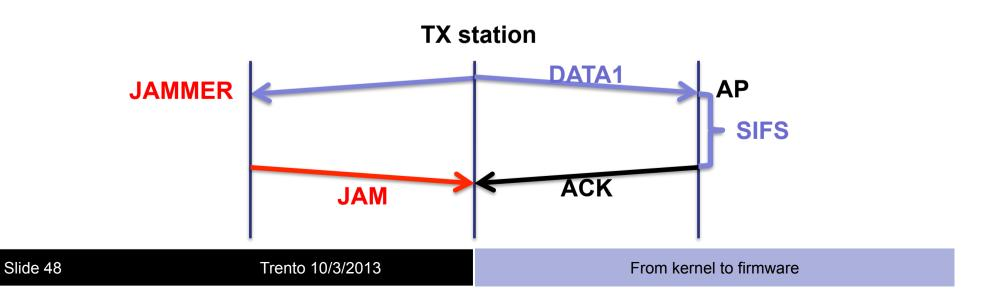




- During reception CPU keeps on running
 - Detect end of PLCP
 - May wait for a given number of bytes received
 - May prepare a response frame (ACK)
 - Wait for end of reception
 - May schedule response frame transmission after a while now



- Disturbing a station when sending data
 - Jammer recognizes tx'ed data and sends fake ACK
- Maybe (for testing) jamming all packets is too much
 - Selected packets?



- If first byte of a packet are copied to SHM
- If we have ways of displaying SHM
 - Could we find evidence of received packets?
- Useful tool
 - \$: readshm /path/to/phy/
 - Display shared memory
- Run this experiment: run traffic from the STA to AP
 - On AP dump the SHM: locate the UDP packet
 - Fix the rate on STA: how do the first 6 bytes change?



• Shared memory appears like this

0x0A00:	0000	0000	0000	0000	CCBF	0200	0000	0801	
0x0A10:	0400	0014	A442	958D	0014	A442	958D	0013	BB
0x0A20:	D4BB	2CBF	C006	AAAA	0300	0000	0800	4500	,E.
0x0A30:	05DA	3E7E	4000	4011	751B	C0A8	0028	COA8	>~@.@.u(
0x0A40:	0001	CB86	0BB8	05C6	0F6E	0000	459E	531C	nE.S.
0x0A50:	ADA9	0000	84FD	0000	0000	0000	0001	0000	• • • • • • • • • • • • • • • • • •
0x0A60:	0BB8	0000	0000	0337	F980	FFFE	7960	3637	y`67
0x0A70:	3839	3031	3233	3435	3637	3839	3031	3233	8901234567890123
0x0A80:	3435	3637	3839	3031	5100	0000	0600	2A50	45678901Q*P
0x0A90:	E54F	0000	0000	0000	B4FB	A202	0000	0000	.0



• Shared memory appears like this

0x0A00:	0000	0000	0000	0000	CCBF	0200	0000	0801	
0x0A10:	0400	0014	A442	958D	0014	A442	958D	0013	BB
0x0A20:	D4BB	2CBF	C006	AAAA	0300	0000	0800	4500	,E.
0x0A30:	05DA	3E7E	4000	4(11	751B	C0A8	0028	C0A8	>~@.@.u(
0x0A40:	0001	CB86	0BB8	05C6	0F6E	0000	459E	531C	nE.S.
0x0A50:	ADA9	0000	84FD	0000	0000	0000	0001	0000	• • • • • • • • • • • • • • • • • •
0x0A60:	0BB8	0000	0000	0337	F980	FFFE	7960	3637	ÿ`67
0x0A70:	3839	3031	3233	3435	3637	3839	3031	3233	8901234567890123
0x0A80:	3435	3637	3839	3031	5100	0000	0600	2A50	45678901Q*P
0x0A90:	E54F	0000	0000	0000	B4FB	A202	0000	0000	.0

- What should we check if we want to jam only UDP frame to port 3000?
- We have also to wait for at least Bytes have been received, right?



- Legacy rx_data_plus:
- rx_data_plus:

jext COND_RX_COMPLETE, end_rx_data_plus

jl SPR_RXE_FRAMELEN, 0x01C,rx_data_plus end_rx_data_plus:

jl SPR_RXE_FRAMELEN, 0x01C, rx_check_promisc jnext COND_RX_RAMATCH, rx_ra_dont_match jext COND TRUE, send response

- What we change?
 - Change the frame length
 - Add filter
 - If frame match filter, then "send_response" and remember somewhere!



- Legacy rx_complete
- rx_complete:

[cut]

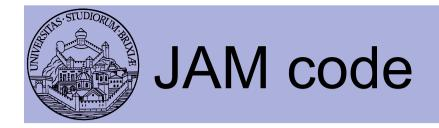
```
frame_successfully_received:
```

jext COND_RX_FIFOFULL, rx_fifo_overflow

jnext COND_NEED_RESPONSEFR, check_frame_subtype
need regular ack:

je [SHM_CURMOD], 0x001, ofdm_modulation

- What we change?
 - If we had remembered somewhere this is to jam
 - JAM IT!, schedule the frame anyway



- To switch to a different firmware
 - Look at /lib/firmware
 - Link the desired firmware release as "b43"
 - Remove b43 module, reload and bring back the network up

\$: rmmod b43 . . .

- How to test JAM code? "iperf" performance tool
- On AP run in server mode (receiver)
 \$: iperf -s -u -p 3000 -i 1
- On STA run in client mode (transmit)

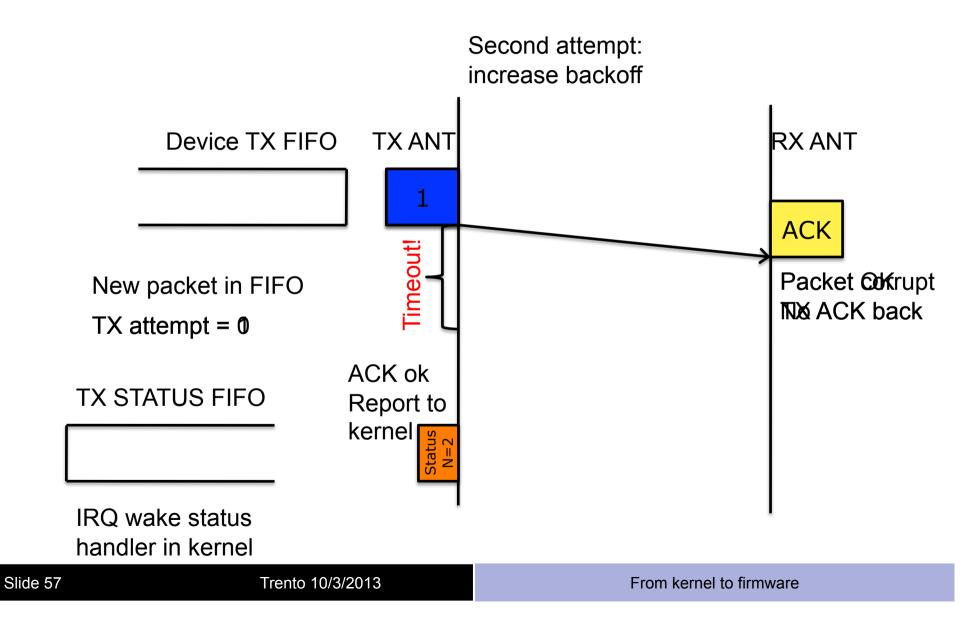


- Packets are prepared by the kernel
 - Fill all packet bytes (e.g., 802.11 header)
 - Choose hw agnostic device properties
 - Tx power to avoid energy wasting
 - Packet rate: rate control algorithm (minstrel)
 - A driver translates everything into hw specific
 - b43: rate encoded in PLCP (first 6B)
 - b43: append a fw-header at packet head
 - Firmware will setup hw according to these values



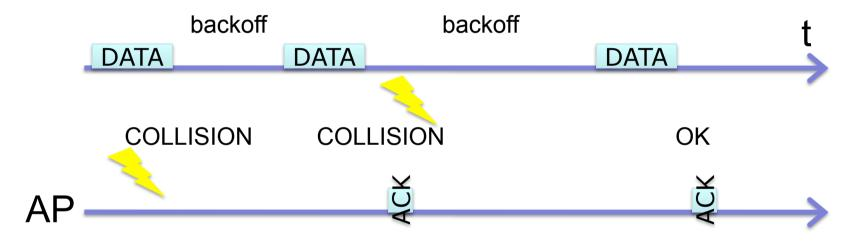
- Kernel (follows)
 - b43: send packet data (+hw info) through DMA
- firmware:
 - Continuous loop, when no receiving
 - If IDLE, check if packet in FIFO (comes from DMA)
 - If packet does not need ACK, TX, report and exit
 - If packet needs ACK, wait ACK timeout
 - If ACK timeout expired:
 - if ACK RXed, report to kernel, exit
 - If ACK not RXed, setup backoff, try again
 - If too much TX attempts
 - » remove packet from FIFO, report to kernel, exit







• Summary

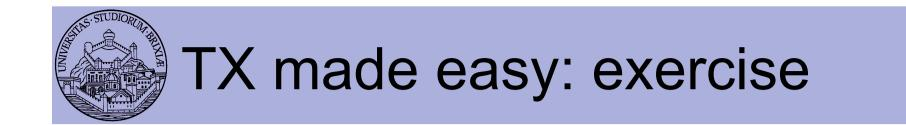


- FW reports to kernel the number of attemps
 - Kernel feeds the rate control algo
 - A rate for the next packet is chosen



- Currently "minstrel" is the default RC algo
 - At random intervals tries all rates
 - Builds a tables with success "rate" for each "rate"
 - In the short term it selects the best rate
 - How to checks this table from userspace?
 - DEBUGFS 🙂
 - Take a look at folder

sys/kernel/debug/ieee80211



- Firmware: backoff entered if ack is not rx
 - Simple experiment
 - Two STAs joined to the same BSS
 - iperf on both STAs to the AP
 - They should share the channel
 - What happen if we hack one station fw?
 - Let's try...
 - TX path really complex, skip
 - But at source top we have a few "_CW" values



OpenFWWF Exploitations

A glimpse into the Linux Kernel Wireless Code Part 4



OpenFWWF Exploitation: Partial Packet Recovery

In collaboration with



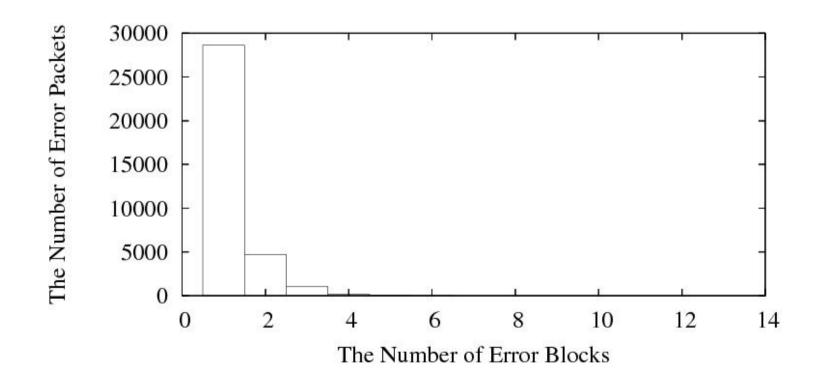




- Packet Error Rate of 802.11 networks is high[1]
 - Random noise can affect only a few bits
 - One or multiple blocks of corrupted bits inside a packet
 - Corrupted frames are discarded
 - Even if only 1 bit is wrong!
 - 802.11 retransmits after ACK timeout
 - Correctly received bits are completely wasted
- Bo Han, Lusheng Ji, Seungjoon Lee, Bobby Bhattacharjee, and Robert R. Miller. All Bits Are Not Equal. A Study of IEEE 802.11
 Communication Bit Errors. INFOCOM 2009, pp. 1602-1610, Apr. 2009.



- Suppose we divide packets into 64bytes block
 - Typical packet trace of a managed station





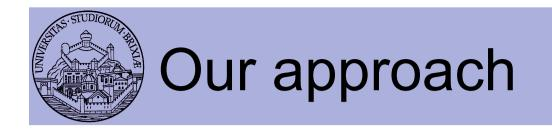
- Forward Error Correction (FEC) based
 - ZipTx [2] sends RS redundant bits for recovery
 - Two-round coding scheme
 - Educated guess of BER and high recovery delay
 - Implemented(?) in kernel-space on Atheros devices
 - Evaluated in 11a, outdoor tests (low interference)

[2] K. C.-J. Lin, N. Kushman, and D. Katabi. ZipTx: Harnessing Partial Packets in 802.11 Networks. ACM MOBICOM 2008, pag. 351–362, Sept. 2008.



- Based on Automatic Repeat reQuest (ARQ)
 - PPR [3] relies on the confidence of each bit's correctness
 - Retransmit only corrupted bits
 - Not available in commercial hardware
 - implemented and evaluated on 802.15.4 protocol stack

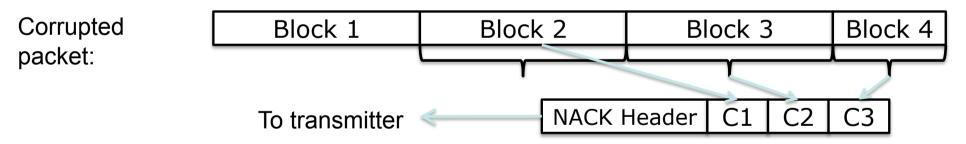
[3] K. Jamieson and H. Balakrishnan. PPR: Partial Packet Recovery for Wireless Networks. ACM SIGCOMM 2007, pag. 409–420, Aug. 2007



- Similar to PPR
 - No access to confidence information
- Use checksum coefficient embedded in packets
- We implemented everything from scratch
 - Changes to Linux kernel
 - Changes to OpenFWWF
- We designed MARANELLO and BOLOGNA
 - AKAS Practical Partial Packet Recovery P³R!



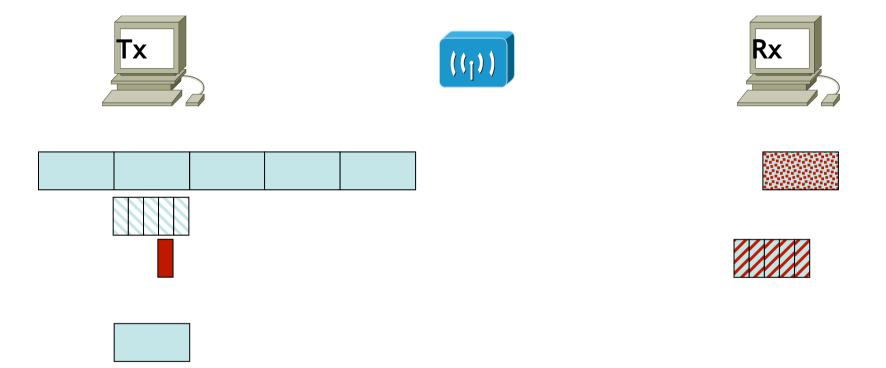
- At rx corrupted packet is divided into blocks
 - Blocks are equally sized (apart the last one)
 - For each block apart the first compute a checksum
 - Checksums sent back to the transmitter in a N-ACK



- Transmitter retransmits only corrupted blocks
- First block can't be protected
 - It must always be retransmitted, contains the header!



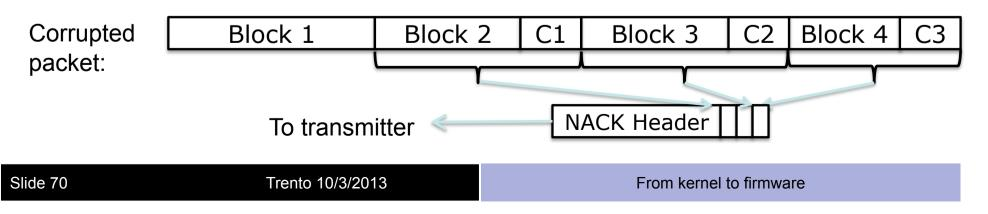
Maranello: handling retransmission



BCSckheldeinspagelondpolitinitist (Friedericsie), ppaletetansmission

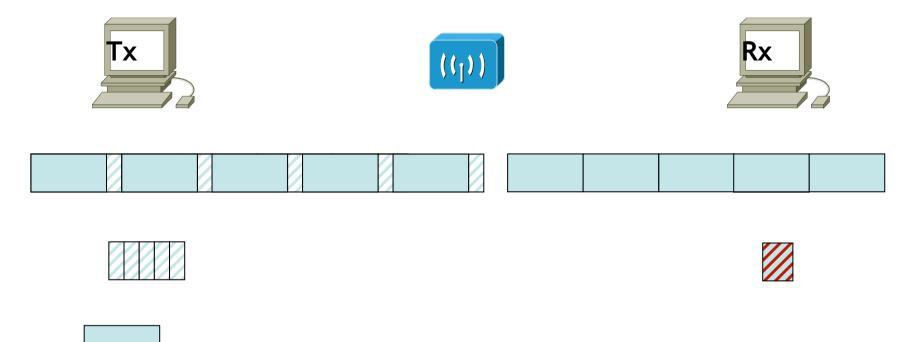


- Like Maranello but...
- At tx packet is expanded
 - In each block a checksum is embedded
- Rx checks all blocks:
 - If packet fails, send back a NACK
 - NACK is the bitmap of corrupt blocks





Bologna: handling retransmission



Ger Benefittelikken in der Benefitteliker (* 1996) (* 199





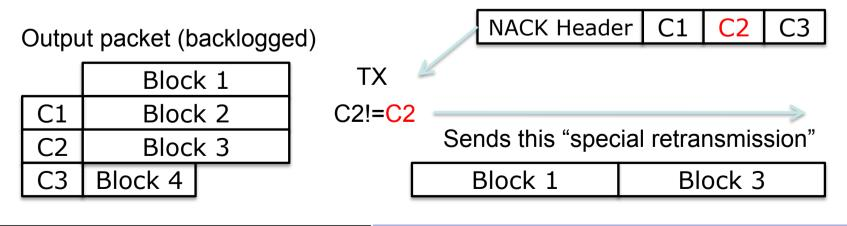
- Receiver-controlled recovery
- Utilizing the airtime reserved for ACKs
 - No additional overhead for correct packets
- Faster packet recovery
 - Recovery immediately after a transmission fails
 - Shorter recovery frames

Implementation Architecture

- Time-critical operations should be implemented in firmware space
 - RX: block checksum calculation, NACK generation
 - TX: block checksum calc., block retransmissions
- Why not in driver space
 - High bus transfer delay + interrupt latency (>70 us)
- ACK, and NACK:
 - must start within 10us after receiving a frame

Implementation: Transmitter

- Kernel=>Maranello operations:
 - precompute checksums for each output packet
 - send packet and checksums to the firmware
- Firmware=>Maranello operations:
 - receive NACK: compares checksums to those precomputed
 - rebuild "special retransmission" putting pieces together



Implementation: receiver

- Firmware=>Maranello operations:
 - compute checksums on packet reception
 - if frame is corrupted
 - send NACK instead of ACK, same timings
 - send corrupted packet up to kernel
- Kernel=>Maranello operations:
 - stores corrupted packet
 - when receives a special retransmission
 - rebuild the original packet



- Maranello & Bologna
 - We used 64-byte blocks
 - Checksum:
 - CRC16 is desiderata
 - OpenFWWF has not access to CRC engine
 - We compute Fletcher-16/32 checksums on the fly
 - Recovered packets protected by an additional CRC32 checksum

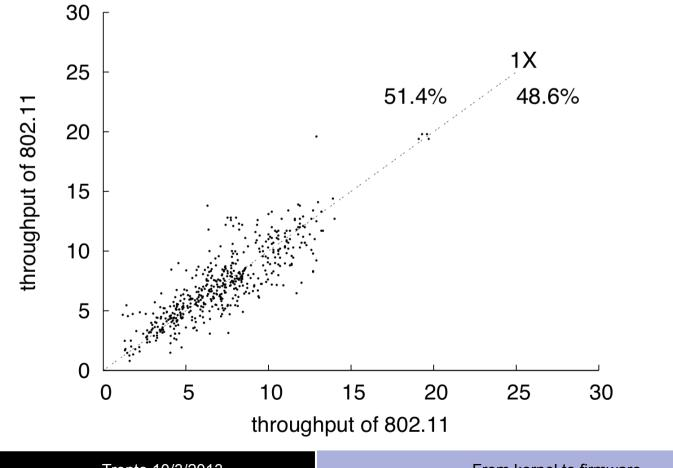


Throughput tests

- Repeat this experiment
 - 60s UDP traffic, sta to AP (iperf), legacy => 9_1
 - 60s UDP traffic, sta to AP (iperf), Maranello => ϑ_2
 - Plot $(\vartheta_1, \vartheta_2)$
- Each run follows sta initialization
- Three environments
 - ATT lab
 - Maryland campus
 - Bo's home
- Linux sta
 - Fixed channels (1, 6, 11)
 - Minstrel as RC



• Reliable test?

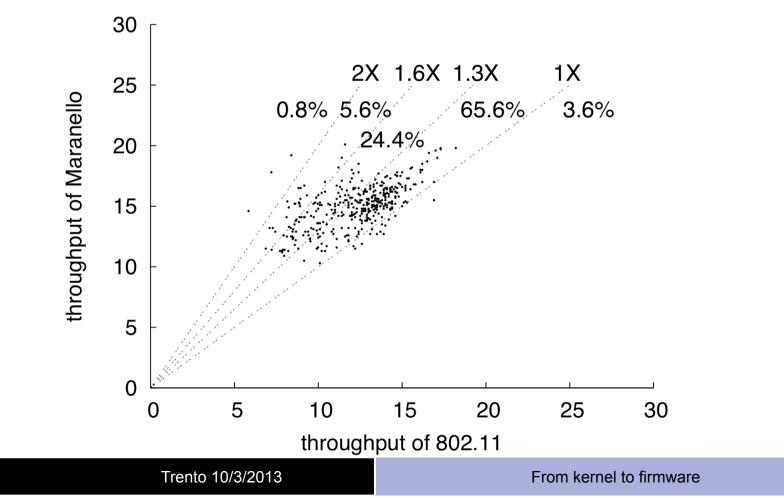


Slide 78

From kernel to firmware

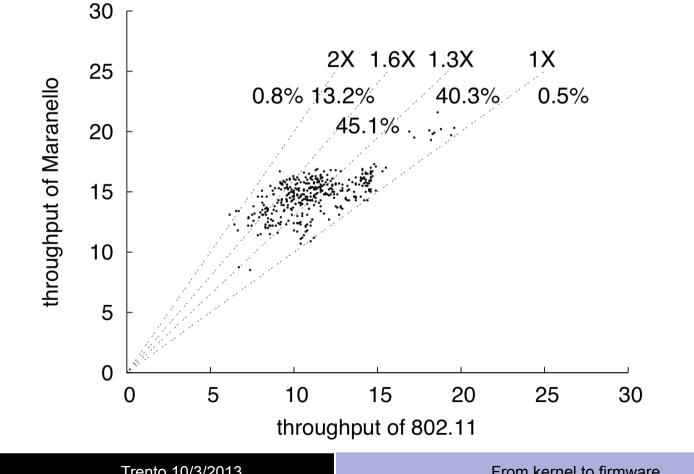


Bo's home



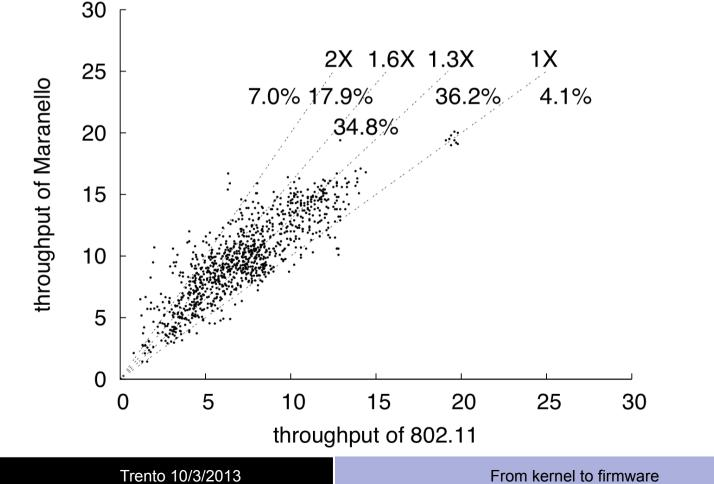


ATT lab





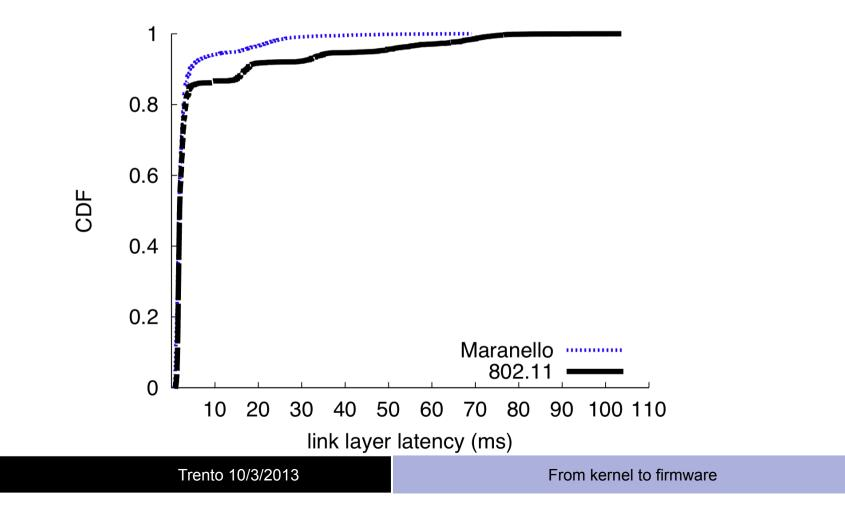
Maryland campus •





Slide 82

• Link layer latency is reduced (shorter retr)





MARANELLO vs BOLOGNA

Maranello

PRO

- Partial Packet Recovery
- Backward comp. 802.11
- Link latency--
- No extra-bits in reg. packets

ISSUES

NACK very long

BBR

PRO

- Partial Packet Recovery
- Backward comp. 802.11
- Link latency--
- NACK minimized

ISSUES

Packet expansion



OpenFWWF Exploitation: Implementation of 802.11aa

In collaboration with

Universidad Carlos III de Madrid Dept. Ingeniería Telemática





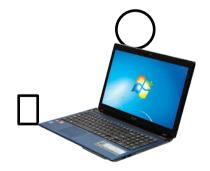
- Uni/Multicast support in IEEE 802.11
- New amendment IEEE 802.11aa
- Implementation description
- Performance tests
- Conclusions



802.11 Channel access techniques Unicast traffic

- Distributed Coordination Function
 - Based on CSMA/CA with binary exponential back-off
 - Waits for channel to be idle
 - Transmits a frame and wait for acknowledgement
 - If collision, inflates contention window and retransmits
 - Reliability through feedback







802.11 Channel access techniques/2 Unicast traffic

- DCF access and **unicast** frames
- Evolutions since release of first standard (1997)
 - QoS:
 - Many queues at single node competing for access
 - Block-Ack:
 - Transmits many frame and waits for single ack frame
 - AMPDU (Aggregated MPDU)
 - Transmits a single physical header + many frames, use a single HT-ACK
- Majority of 11N and 11 AC chipsets already support!

What about **multicast** access?



802.11 Channel access techniques/3 Multicast traffic (as in 1997 802.11)

Multicast access

- Frames sent with default (minimum) contention
- No ACK, no retransmission
- Transmission rate up to basic service rate (24Mb/s)

Not reliable!



• Stuck to 1997...?



From kernel to firmware



802.11 Channel access techniques/4 Multicast traffic: some news!

- 802.11aa and Group Address Transmission Service (GATS)
 - Removes 24Mb/s limit in MCS selection
 - Defines GroupCast Concealment Address as multicast target
- Access mechanisms
 - DMS Directed Multicast Service
 - Delivers multicast frames with many unicast streams
 - GCR UR GroupCast with Retries Unsolicited Retries
 - Preemptively transmits frames 1 + **R** times
 - GCR BA GCR with Block-Acknowledgment
 - Transmits burst of ${\bf M}$ frames and polls stations for collecting info
- Problem: do they work? No implementation yet... no real test!
 - We built the first working prototype and measured performance



802.11aa: Directed Multicast Service

- Use DCF for unicast delivery to each destination
 - From a single stream (multicast) to many (unicast)
- Standard access: exponential backoff!
 - No prioritization over other traffic
- Reliability builds on DCF!





From kernel to firmware



802.11aa: GCR Unsolicited Retry

- Similar to legacy service without MCS limit
- Reliability builds on preemptive R (re)transmission
 - Open loop, does not use feedback from receivers



Frame 58



802.11aa: GCR Block-Ack

- Frames sent in (configurable length **M**) bursts
 - Really multicast delivery to Groupcast address
- Feedback (Block-Ack) collected with unicast polls
 - Block-Ack-Request(BAR) followed by Block-Ack(BA)

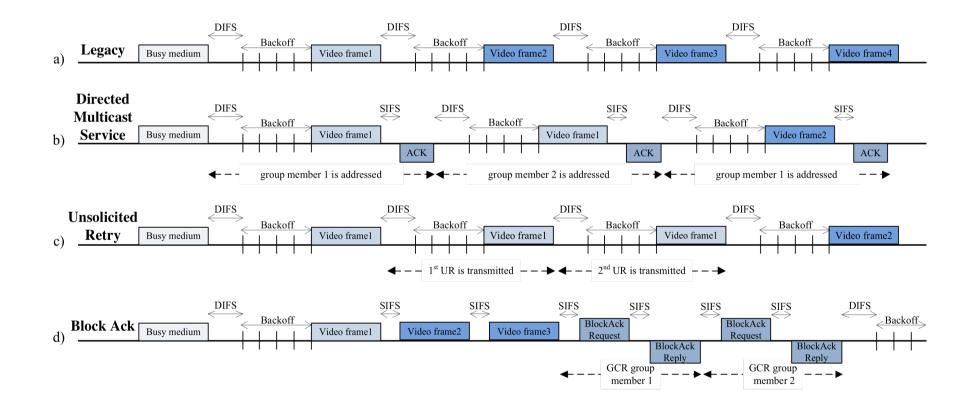






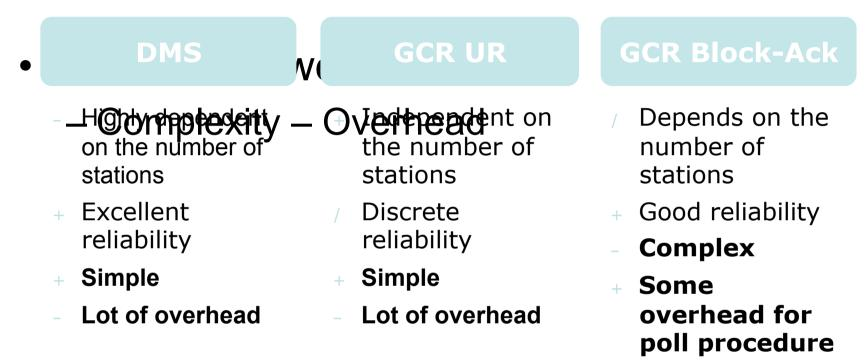


802.11aa: synoptic table of GATS





802.11aa: summary



 Retransmit only what is missing

Implementation of GATS

- DMS & GCR-UR: can be implemented at kernel
- But GCR-BA: many time-critical operations
 - Need to change the firmware at the NIC
 - Broadcom 4318 consumer chipset mandatory choice
 - Supported by Opensource firmware OpenFWWF
 - New functionalities at NIC:
 - Keep delivery statistics at receiver in real-time
 - Collect delivery statistics at sender by BAR-BA procedure
 - Polling mechanism: forging BAR and BA
 - Immediate retransmission of lost frames
- Platform: Linux + b43 kernel driver + OpenFWWF



- Compare GATS mechanisms, different input load
 - Multicast video is CBR, generated at fixed rate r
 - Nv = 10 multicast receiver
 - Nd = 10 data stations sending backlogged UDP to AP
 - All frames are 1400 bytes
- Two performance figures
 - Video Delivery Rate (VDR)
 - Average percentage of throughput received by Nv
 - Aggregated Data Throughput (ADT)
 - Sum of data throughput at AP
 - Reveal how many wireless resources are left

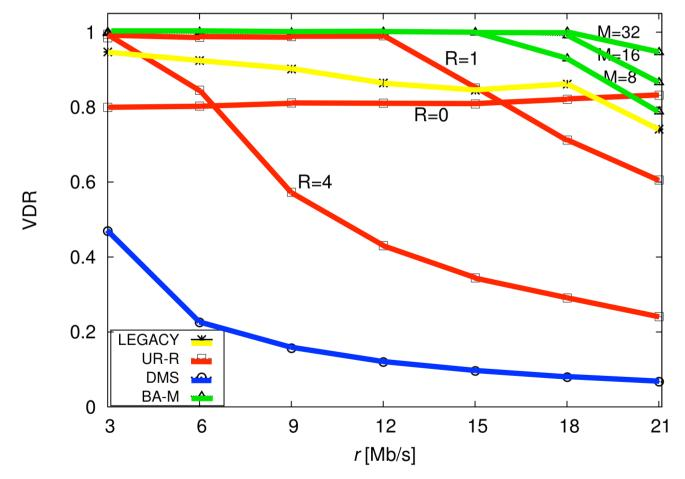


- AP is a PC
- Both Video and Data stations are Alix 2d2 nodes
 - All tests done at UC3M
- Tests on channel 14 (interference free) and 11
 - On channel 11 also with (Emulated) massive video loss
- For GCR-BA
 - Explored M=[8, 16, 32]
- For GCR-UR
 - Explored R= [0, 1, 4]
- MCS choice
 - GATS: fixed to 54Mb/s
 - Legacy: fixed to 24Mb/s





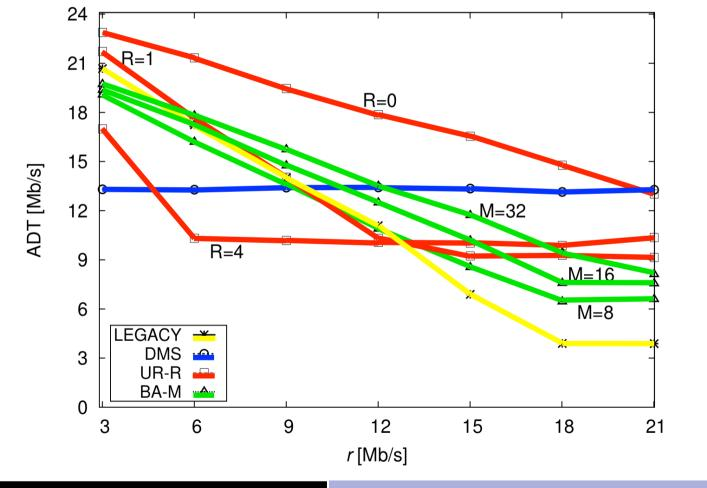
• Video Delivery Ratio channel 14



Trento 10/3/2013



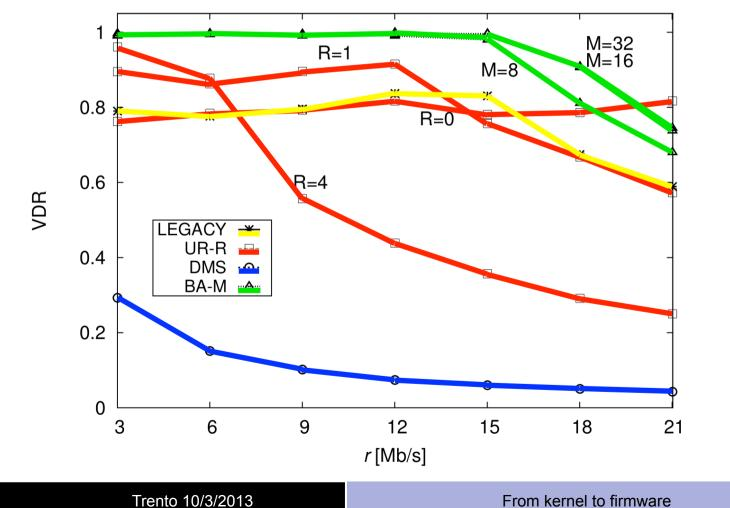
Aggregated data throughput channel 14



99

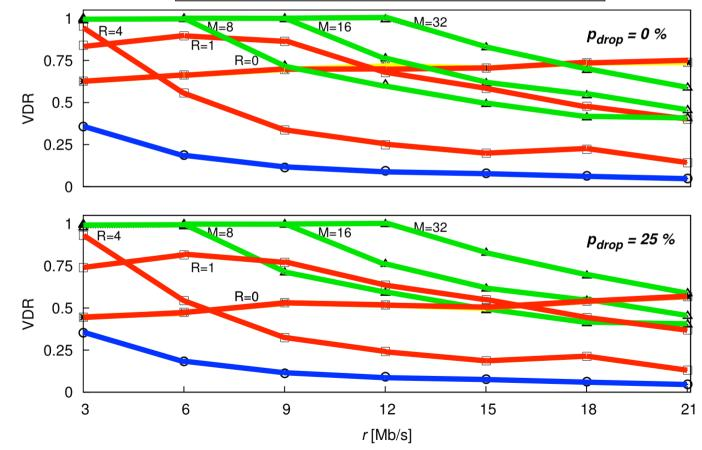


• Video Delivery Ratio channel 11





Video Delivery Ratio: 25% loss at one video receiver



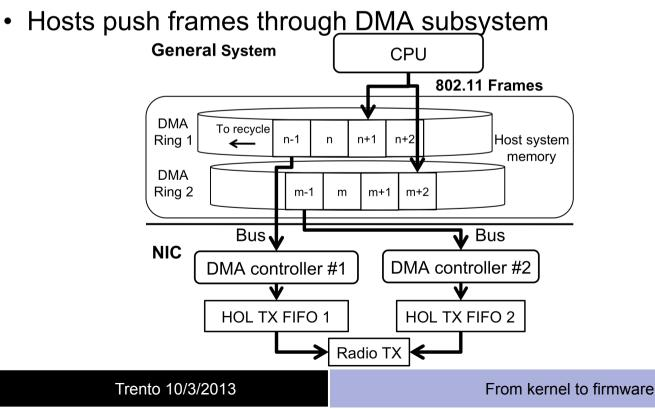
Trento 10/3/2013

From kernel to firmware



Analysis of current devices About supporting GCR-BA

- GCR-BA: after BAR-BA polling
 - AP retransmits frames (if needed) within milliseconds
 - Problem: NICs do not have large buffers



AS STUDIOR AND A

Analysis of current devices About supporting GCR-BA/2

- For 802.11aa with GCR-BA
 - We replicate each M-frame burst filling all 5 queues
 - Original transmission empties queue #1
 - For first retransmission, NIC scans queue #2
 - Only lost frame are transmitted
 - When all frames are retransmitted, frames left in other queues are simply dropped (queue flush)
- Problem: given these "queues" are DMA FIFO
 - Scanning/flushing a queue requires time for transferring frame from host memory to the NIC
 - Limited bandwidth (it's a PCI bus)

Analysis of current devices About supporting GCR-BA/3

- We found this can be an issue, example:
 - All frames received at first attempt
 - Need to flush the remaining four queues: takes time
 - We can not cope with maximum throughput!
- Bottom line:
 - If 802.11aa implemented like we did (no other possibilities actually) current NIC generation can't cope with 802.11aa at full speed!
- We examined most recent devices
 - E.g., 11ac chipset from Broadcom exhibit same architecture, meaning same problems!



- First experimental evaluation of 802.11aa standard
 - Each GATS mechanism offers specific improvement WRT legacy multicast
- We release all sources as open-source
 - Simple starting-block for developing new multicast access delivery protocols
- Future works
 - Add support for rate control
 - Especially for GCR-BA: transmitter knows channel joint probability of reception, can estimate best rate
 - Find optimal configuration for R and M



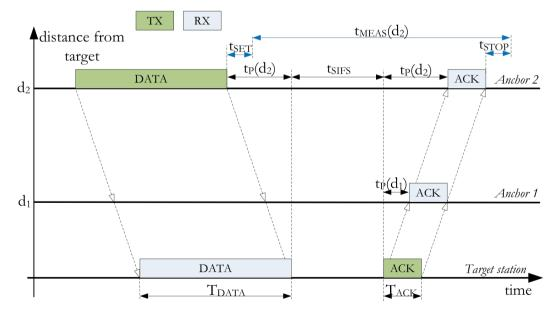
OpenFWWF Exploitation: Node localization

In collaboration with

Too many...

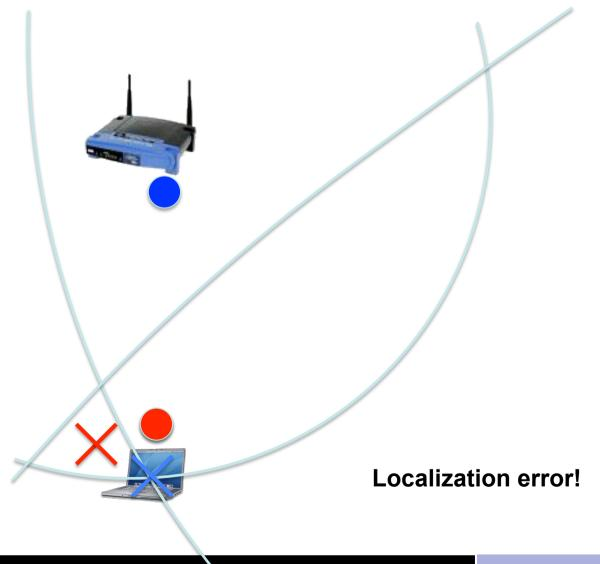
Localization with 802.11

- Find position of a node
 - Ranging problem: measure distances from known anchors
- Ingredients:
 - Fast clock: Broadcom cards have 88MHz, \odot
 - Easy to trigger conditions: TX_END and RX_COMPLETE, $\ensuremath{\textcircled{\sc s}}$



From kernel to firmware

Localization with 802.11: how to/1





Ranging #1

Ranging #2

Ranging #3 with anchor below

Real position

Estimated position

From kernel to firmware

Localization with 802.11: how to/2

- Many anchors send probes to target to localize
 - When probe tx'ed, start a clock
 - When ACK rx'ed, stop the clock, compute delay DTn
- It's based on Time-of-flight (TOF)
- Positions of anchors is known (e.g, museum, store...)
 - Correlates DTn from all anchors
 - May use Bancroft algorithm (GPS), or bounding box...
- It's easy... Cisco and Fraunhofer sell this system today!
 - Q: so what? (BTW, they also use power estimation)
 - − A: we want to check if it works ☺

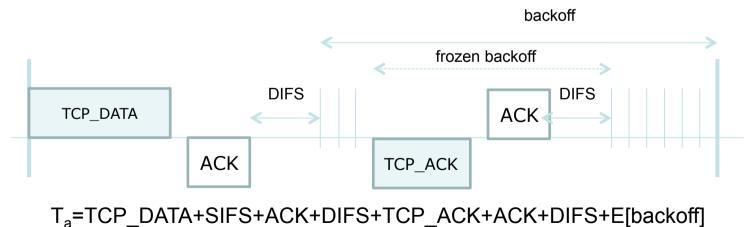


OpenFWWF Exploitation: TCP-PIGGYB-ACK

In collaboration with Ilenia Tinnirello & Pierluigi Gallo University of Palermo

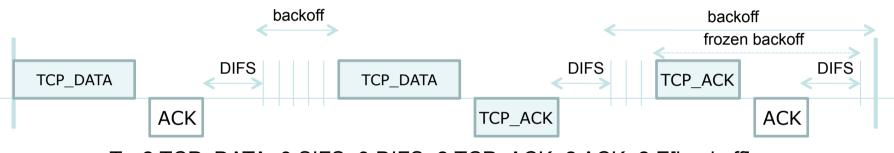


- AP: sends data segments to STA (e.g., from remote)
- STA: sends TCP ACK to AP (that forwards them)
 - Two separate channel accesses
- Idea: TCP ACK is short
 - Why not replacing L2 ACK with a mixed L2+L4 ACK?



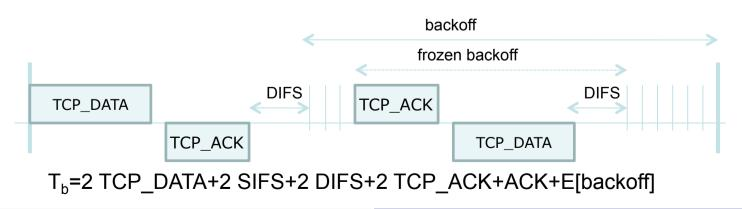


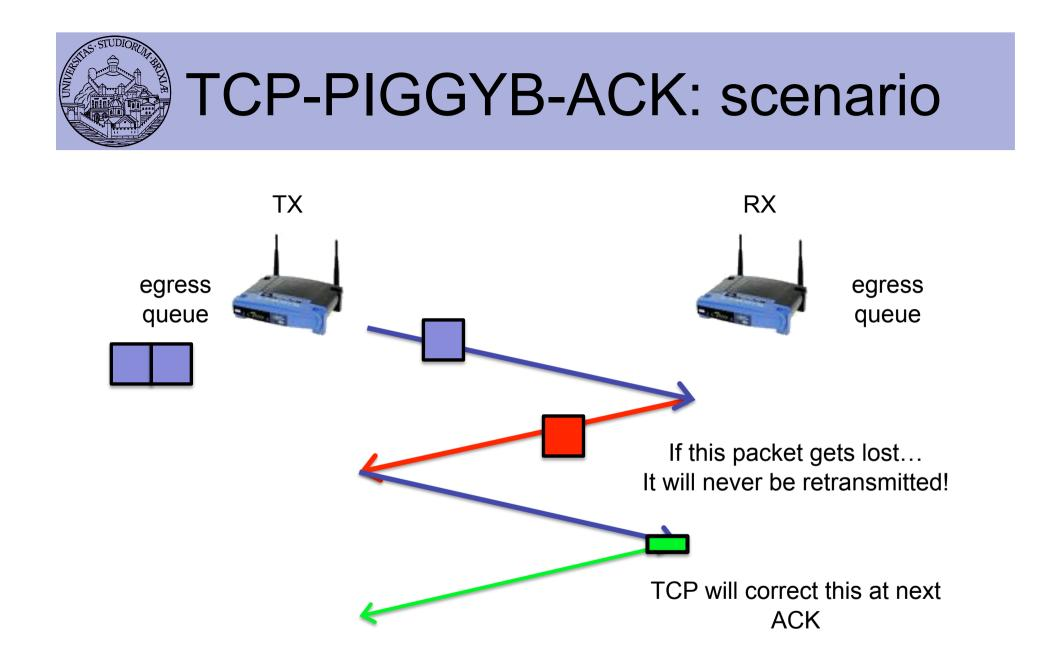
Expected behavior: TCP-PIGGYB-ACK!



T_c=2 TCP_DATA+3 SIFS+3 DIFS+2 TCP_ACK+2 ACK+2 E[backoff]

• Enhanced behavior, work in progress.







TCP-PIGGYB-ACK: changes

- FW @ rx
 - Piggyback: only if a TCP DATA is received
 - Avoid Ping-Pong
 - Piggyback: only if a TCP ACK is in queue
 - If not, send L2 ACK
 - Piggyback: header is L2ACK, longer!
- Kernel @ tx
 - If L2ACK long (=>TCP ACK) received
 - Forge and inject a recovered TCP ACK in the stack



TCP-PIGGYB-ACK Performance Evaluation

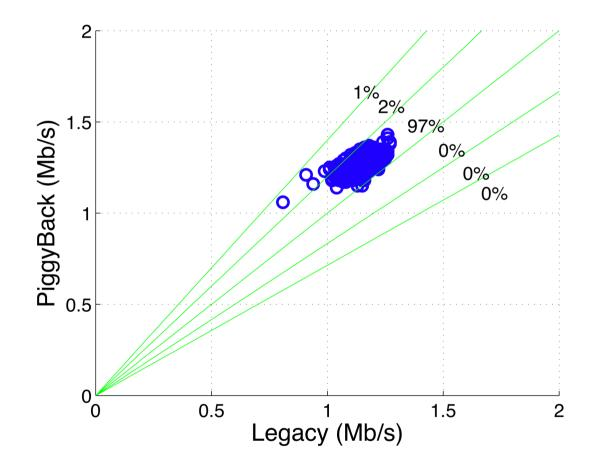
Testbed & measurement

- Two peers, several other BSS
- One peer is the Access Point

```
while(1) {
   For 60 sec: exchange traffic with no PIGGYBACK
   Measure throughput T1 at rx
   For 60 sec: exchange traffic with PIGGYBACK
   Measure throughput T2 at rx
   Plot(T1, T2)
}
```

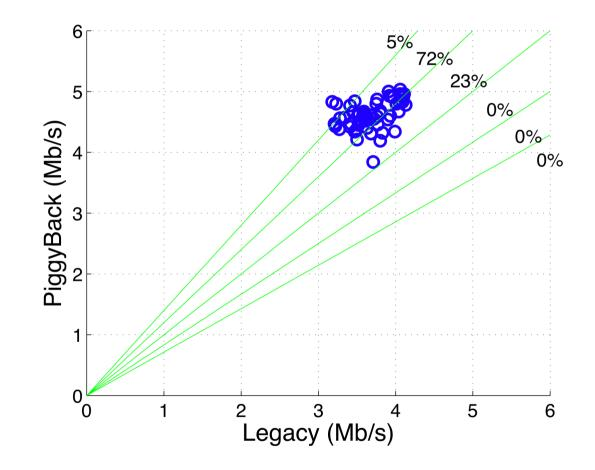


Performance Evaluation Data rate fixed to 2Mb/s





Performance Evaluation Data rate fixed to 11Mb/s





TCP-PIGGYB-ACK: Comments

- Lost TCP-ACK in piggybacking
 - Not retransmitted
- Problems with rate control algorithm?
- Not all TCP segment are piggybacked with TCP-ACK
 - E.g., when the queue is empty